# Employment Survey Report 2015







# EMPLOYMENT SURVEY REPORT OCTOBER 2015



## **Statistics Online**

Copies of the Employment Survey Report can be obtained, free of charge from the Statistics Office and are also available for download from the Gibraltar Government Website (<a href="https://www.gibraltar.gov.gi/new/downloads">https://www.gibraltar.gov.gi/new/downloads</a>).

Historical data can be downloaded from previous copies of the report available online.

Comments and requests for general information should be addressed to:

Statistics Office 99 Harbours Walk The New Harbours Gibraltar

Or

E-mail: <a href="mailto:statistics@gibraltar.gov.gi">statistics@gibraltar.gov.gi</a>

Tel: +350 20075515/ +350 20075490 / +350 20052541

Fax: +350 20051160

#### **PREFACE**

The Statistics (Employment Survey) Order 1971 requires that the Government Statistician prepare a report and summary of the findings of the Employment Survey to be laid before the Gibraltar Parliament.

In October 2015, all known employers were sent Employment Survey questionnaires in respect of their employees. Two reminders were sent to late respondents with the survey closing in April 2016. The response rate was almost 100% with 1,647 out of the 2,503 known employers completing the questionnaire in respect of their employees and 818 registering a nil return.

I must express my thanks to all employers for their continued co-operation in the conduct of this survey.

**GOVERNMENT STATISTICIAN** 

6.

6.1

6.2

Nationality

## Survey Summary Definitions and Notes

S	Tables		Page
4	1.	Number of Employee Jobs, October 2014 & October 2015	
	1.1		1
	1.1	Analysis of Total Number of Employee Jobs	1
	1.2	Analysis of Full-Time Employee Jobs	2
1	1.3	Analysis of Part-Time Employee Jobs	3
Contents	2.	Employee Jobs by Sex, Sector and Nationality, October 2015	
	2.1	All Employee Jobs	4
	2.2	Full-Time Weekly-Paid Employee Jobs	5
( )	2.3	Full-Time Monthly-Paid Employee Jobs	6
	2.4	"Frontier Worker" Employee Jobs	7
	3.	Analysis of Average Earnings, October 2015	
	3.1	Weekly-Paid Full-Time Adult Male Employee Jobs	8
	3.2	Weekly-Paid Full-Time Adult Female Employee Jobs	9
	3.3	Monthly-Paid Full-Time Adult Employee Jobs	10
	3.4	Weekly-Paid Part-Time Adult Male Employee Jobs	11
	3.5	Weekly-Paid Part-Time Adult Female Employee Jobs	12
	3.6	Monthly-Paid Part-Time Adult Employee Jobs	13
	4.	All Employee Jobs, October 2015	
	4.1	All Employee Jobs by Industry, Sex and Nationality	14
	4.2	All Employee Jobs by Industry and Nationality	15
	5.	All Employee Jobs, Public Sector and Ministry of Defence, October 2015	
	5.1	All Employee Jobs in the Public Sector by Industry, Sex and Nationality	16
	5.2	All Employee Jobs in the Public Sector by Industry and Nationality	17
	5.3	All Employee Jobs in the Public Sector by Sex and Nationality	18
	5.4	All Employee Jobs in the Ministry of Defence by Sex and Nationality	18

Full-Time Employee Jobs By Industry, Sex and Nationality, Public Sector, October 2015

19

20

Full-Time Employee Jobs in Government Departments by Industry, Sex and

Full-Time Employee Jobs in Government Departments by Industry and Nationality

Tables		Page
6.3	Full-Time Employee Jobs in Statutory Authorities and Agencies by Industry, Sex and Nationality	21
6.4	Full-Time Employee Jobs in Statutory Authorities and Agencies by Industry and Nationality	22
6.5	Full-Time Employee Jobs in Wholly-Owned Government Companies by Industry, Sex and Nationality	23
6.6	Full-Time Employee Jobs in Wholly-Owned Government Companies by Industry and Nationality	24
6.7	Full-Time Employee Jobs in the Public Sector by Nationality	25
7.	Part-Time Employee Jobs By Industry, Sex and Nationality, Public Sector, October 2015	
7.1	Part-Time Employee Jobs in Government Departments by Industry, Sex and Nationality	26
7.2	Part-Time Employee Jobs in Government Departments by Industry and Nationality	27
7.3	Part-Time Employee Jobs in Statutory Authorities and Agencies by Industry, Sex and Nationality	28
7.4	Part-Time Employee Jobs in Statutory Authorities and Agencies by Industry and Nationality	29
7.5	Part-Time Employee Jobs in Wholly-Owned Government Companies by Industry, Sex and Nationality	30
7.6	Part-Time Employee Jobs in Wholly-Owned Government Companies by Industry and Nationality	31
7.7	Part-Time Employee Jobs in the Public Sector by Nationality	32
8.	Employee Jobs by Industry, Sex and Nationality, Private Sector, October 2015	
8.1	All Employee Jobs in the Private Sector by Industry, Sex and Nationality	33
8.2	All Employee Jobs in the Private Sector by Industry and Nationality	34
8.3	Full-Time Employee Jobs in the Private Sector by Industry, Sex and Nationality	35
8.4	Full-Time Employee Jobs in the Private Sector by Industry and Nationality	36
8.5	Part-Time Employee Jobs in the Private Sector by Industry, Sex and Nationality	37
8.6	Part-Time Employee Jobs in the Private Sector by Industry and Nationality	38
9.	Movement in Adult Average Weekly Earnings, October 1984 - October 2015	
9.1	Weekly-Paid Full-Time Adult Male Employee Jobs	39
9.2	Weekly-Paid Full-Time Adult Female Employee Jobs	40
9.3	Weekly-Paid Full-Time Employee Jobs by Sex (Graph October 1984 - October 2015)	41
9.4	Weekly-Paid Part-Time Adult Male Employee Jobs	42
9.5	Weekly-Paid Part-Time Adult Female Employee Jobs	43
9.6	Weekly-Paid Part-Time Employee Jobs (Graph October 1984 - October 2015)	44
9.7	Weekly-Paid Full-Time Average Hourly Earnings Index by Sex	45

Tables		Page
10.	Movement in Juvenile Average Weekly Earnings, October 1984 - October 2015	
10.1	Weekly-Paid Full-Time Juvenile Male Employee Jobs	46
10.2	Weekly-Paid Full-Time Juvenile Female Employee Jobs	47
11.	Movement in Average Adult Monthly Earnings, October 1984 - October 2015	
11.1	Monthly-Paid Full-Time Adult Male Employee Jobs	48
11.2	Monthly-Paid Full-Time Adult Female Employee Jobs	49
11.3	Monthly-Paid Part-Time Adult Male Employee Jobs	50
11.4	Monthly-Paid Part-Time Adult Female Employee Jobs	51
12.	Movement in Average Juvenile Monthly Earnings, October 1984 - October 2015	
12.1	Monthly-Paid Full-Time Juvenile Male Employee Jobs	52
12.2	Monthly-Paid Full-Time Juvenile Female Employee Jobs	53
13.	Average Annual Earnings, All Employee Jobs	
13.1	Distribution of Average Annual Male Earnings, October 2015	54
13.2	Distribution of Average Annual Female Earnings, October 2015	55
13.3	Distribution of Average Annual Earnings, October 2015	56
13.4	Average Annual Earnings and Index, October 1984 - October 2015	57
14.	Total Number of Employee Jobs, October 1984 - October 2015	
14.1	Number of Employee Jobs	58
14.2	Number of Employee Jobs (Graph October 1984 - October 2015)	59
15.	Number of Employee Jobs, October 2015	
15.1	Employee Jobs by S.I.C (92) Industry Sections	60

#### **SURVEY SUMMARY**

### **Employee Jobs October 2015**

- In October 2015 the number of employee jobs was 26,144, representing an increase of 7.1% (1,722) compared with October 2014.
- The strongest job gains came from the Private Sector, where jobs grew from 18,441 to 20,070 up by 1,629 (8.8%) over the period. The greatest increase in Private Sector jobs were registered in the Construction, Real Estate & Business Activities and Hotels and Restaurants industries, where jobs grew by 520 (20.1%), 254 (9.3%) and 229 (14.9%) respectively over the period. The largest industry job gain within the Construction industry was recorded in the Building of Complete Constructions sub-industry, where jobs grew to 2,554, up 25.1% (512) from October 2014. Jobs in the Gambling and Betting Activities sub-industry, within the Other Services industry, increased by 33 (1.0%), from 3,172 in 2014 to 3,205 in 2015. Public Sector jobs increased by 132 (2.4%) over the period, where jobs grew from 5,392 in October 2014 to 5,524 in October 2015. The greatest increase in Public Sector jobs were registered in the Health and Social Work, Financial Intermediation and Public Administration and Defence, where jobs grew by 59 (3.4%), 36 (83.7%) and 30 (1.9%) respectively over the period. The number of jobs in the MoD Sector decreased by 6.6% (39) from 589 to 550 over the year.
- All industries, with the exception of Electricity and Water Supply, recorded an increase in employee jobs in October 2015 compared to October 2014. There was significant growth in the number of full-time jobs, which rose by 6.8%, from 21,084 to a record 22,508 (1,424) over the period.

## Full-time employee jobs October 2015

- Full-time adult employee jobs increased by 6.7% (+1,415) from 21,032 in October 2014 to 22,447 in October 2015.
- Monthly-paid full-time adult employee jobs increased by 7.4% from 15,948 in October 2014 to 17,130 in October 2015. Monthly-paid full-time adult male and female jobs grew over the period by 993 (10.2%), from 9,737 to 10,730 and 189 (3.0%), from 6,211 to 6,400 respectively. Monthly-paid full-time adult male job increase was mostly influenced by a growth in the Construction and Real Estate and Business Activities industries, increasing by 457 (31.7%) and 158 (14.8%) respectively in the year to year comparison. The main rise in the monthly-paid full-time adult female jobs were in the Health and Social Work, Hotels and Restaurants and Wholesale and Retail Trade industries, rising by 119 (10.1%) and 28 (22.6%) and 27 (5.3%) respectively over the year.
- Weekly-paid full-time adult employee jobs increased by 4.6% from 5,084 to 5,317 over the period. Weekly-paid full-time adult male jobs rose by 4.4% from 3,620 to 3,781, with the largest increases registered in the Shipbuilding, Real Estate and Business Activities and Hotels and Restaurants industries, that grew by 33.0% (60), 12.2% (49) and 8.9% (36) respectively over the year. Weekly-paid full-time adult female jobs increased by 4.9% from 1,464 to 1,536, with jobs in the Real Estate and Business Activities and Hotels and Restaurants industries growing by 12.8% (44) and 6.5% (22) respectively over the year.

## Part-time employee jobs October 2015

- Part-time adult employee jobs grew by 8.8% (+291) from 3,322 in October 2014 to 3,613 in October 2015.
- Monthly-paid part-time adult employee jobs rose by 11.6% from 1,867 to 2,083 over the period. There was job growth of 41.3% for monthly-paid part-time adult male employees, with gains mainly in Other Services, Hotels and Restaurants and Transport and Communication industries, up by 59 (70.2%), 29 (111.5%) and 28 (60.9%) respectively in October 2015 compared to October 2014. The number of monthly-paid part-time adult female jobs increased by 3.8% from 1,482 to 1,539, with the largest job increases in Financial Intermediation, Health and Social Work and Education industries, up by 28 (+14.0%), 19 (8.7%) and 17 (16.7%) respectively over the period.
- Weekly-paid part-time adult employee jobs increased by 5.2% from 1,455 to 1,530 compared to October 2014. Weekly-paid part-time adult male jobs increased by 11.9% from 430 to 481, with the largest growth in the Hotels and Restaurants and Wholesale and Retail Trade industries, up by 23 (13.5%) and 22 (23.7%) jobs respectively over the year. Weekly-paid part-time adult female jobs increased by 2.3% from 1,025 to 1,049, with jobs in the Hotels and Restaurants and Real Estate and Business Activities industries increasing by 37 (18.0%) and 25 (21.9%) respectively over the year.

#### Detached workers October 2015

• Employers were asked to identify detached workers in their survey returns. A total of 193 such workers in the private sector were recorded as follows:

Nationality	Total
Other British	40
Moroccan	4
Spanish	138
Other EU	9
Other	2
TOTAL	193

## Average Earnings October 2015

• Average gross annual earnings in respect of all employee jobs decreased by 0.5%, from £28,244.13 in October 2014 to £28,090.78 in October 2015.

### Full-time average earnings October 2015

- Average gross annual earnings for full-time employees decreased by 0.7% from £30,970.87 in October 2014 to £30,750.83 in October 2015.
- Average gross annual earnings for monthly-paid full-time male employees decreased by 3.3% from £38,037.25 in October 2014 to £36,784.46 in October 2015.

- Average gross annual earnings for monthly-paid full-time female employees increased by 0.9% from £28,851.48 in October 2014 to £29,114.90 in October 2015.
- Average gross earnings in respect of monthly-paid full-time adult male employees decreased by 3.3%, from £3,174.27 in October 2014 to £3,068.28 in October 2015. The average gross earnings of full-time monthly-paid adult female employees increased by 0.9%, from £2,407.47 to £2,429.06 over the period.
- Average gross annual earnings for weekly-paid full-time male employees increased by 2.0% from £22,138.39 in October 2014 to £22,590.00 in October 2015.
- Average gross annual earnings for weekly-paid full-time female employees increased by 3.4% from £14,830.40 in October 2014 to £15,331.22 in October 2015.
- Average gross weekly earnings in respect of full-time adult male employees increased by 2.1% from £425.99 in October 2014 to £434.96 in October 2015. Average gross weekly earnings of full-time adult female employees increased by 3.3% from £285.44 to £294.95 over the year.

#### Part-time average earnings October 2015

- Average gross annual earnings for part-time employees were up 5.4% from £10,839.29 in October 2014 to £11,421.99 in October 2015.
- Average gross annual earnings for monthly-paid part-time male employees increased by 5.8% from £13,427.46 in October 2014 to £14,210.05 in October 2015.
- Average gross annual earnings for monthly-paid part-time female employees increased by 3.1% from £13,231.83 in October 2014 to £13,640.96 in October 2015.
- Average gross earnings in respect of monthly-paid part-time adult male employees increased by 6.4% from £1,118.95 in October 2014 to £1,190.73 in October 2015. The average gross earnings of part-time monthly-paid adult female employees increased by 2.9%, from £1,105.38 to £1,137.42 over the period.
- Average gross annual earnings for weekly-paid part-time male employees increased by 15.7% from £7,372.07 in October 2014 to £8,531.60 in October 2015.
- Average gross annual earnings for weekly-paid part-time female employees increased by 1.7% from £7,859.96 in October 2014 to £7,991.32 in October 2015.
- Average gross weekly earnings in respect of part-time adult male employees increased by 16.1% from £142.16 to £164.99 over the period. Average gross weekly earnings of part-time adult female employees increased by 1.7% from £151.33 to £153.87 over the period.

#### **DEFINITIONS**

(a) Frontier Worker: an employee who is normally resident in Spain and is employed in Gibraltar.

(b) Detached Worker: a detached worker is defined as any person who is not ordinarily resident in

Gibraltar, is in employment in a country outside Gibraltar and who is required by his employer to perform work of a temporary nature in Gibraltar during the

course of his employment.

(c) Juvenile: a person under 18 years of age.

(d) Part-Time: generally left to the discretion of the employer.

(e) Public Sector: all Government Departments, statutory authorities and agencies financed by the

Gibraltar Government and wholly-owned Government companies.

#### **NOTES**

(a) Industries have been classified according to the UK Standard Industrial Classification 1992, SIC (92).

(b) Occupations have been classified according to the UK Standard Occupational Classification 2000, SOC (2000).

(c) Abbreviations:

Publication not allowed under the Statistics Act

Admin. Administration

Apr April

Bus. Ac. Business Activities

Elec. Electricity
Est. Estate

Fin. Intermed. Financial Intermediation

Manuf. Manufacture N/A Not Available Oct October

Real Est./ Bus Ac. Real Estate & Business Activities

Restrnts. Restaurants Tr. Trade

Trans./Comm. Transport and Communication

Whsle. Wholesale Wk. Work Wtr. Water

## 1: Number of Employee Jobs, October 2014 & October 2015

 Table 1.1
 Analysis of Total Number of Employee Jobs

		Totals		Change	
		2014	2015		%
	All Employee Jobs	24,422	26,144	1,722	7.1%
	Full-Time	21,084	22,508	1,424	6.8%
	Part-Time	3,338	3,636	298	8.9%
Sex	Male	14,208	15,584	1,376	9.7%
	Female	10,214	10,560	346	3.4%
Sector	Public (i)	5,392	5,524	132	2.4%
	MoD	589	550	-39	-6.6%
	Private	18,441	20,070	1,629	8.8%
Nationality	Gibraltarian (ii)	10,991	11,010	19	0.2%
,	Other British (ii)	5,113	5,185	72	1.4%
	Moroccan	415	409	-6	-1.4%
	Spanish	5,165	6,413	1,248	24.2%
	Other EU	2,127	2,599	472	22.2%
	Other	611	528	-83	-13.6%
Industry	Shipbuilding	223	297	74	33.2%
	Other Manufacture	223	226	3	1.3%
	Electricity and Water Supply	290	277	-13	-4.5%
	Construction	3,017	3,472	455	15.1%
	Wholesale and Retail Trade	3,245	3,298	53	1.6%
	Hotels and Restaurants	1,534	1,763	229	14.9%
	Transport and Communication	1,381	1,549	168	12.2%
	Financial Intermediation	2,051	2,128	77	3.8% 9.7%
	Real Estate & Business Activities	2,876 2,239	3,156	280 7	0.3%
	Public Administration and Defence Education	1,039	2,246 1,080	41	3.9%
	Health and Social Work	2,161	2,375	214	9.9%
	Other Services	4,143	4,277	134	3.2%
Occupation	Managers and Senior Officials	3,827	3,975	148	3.9%
Occupation	Professional	1,859	2,027	168	9.0%
	Associate Professional and Technical	2,703	2,782	79	2.9%
	Administrative and Secretarial	3,686	3,657	-29	-0.8%
	Skilled Trades	2,576	2,897	321	12.5%
	Personal Service	1,403	1,610	207	14.8%
	Sales and Customer Service	2,720	2,923	203	7.5%
	Process, Plant & Machine Operatives	1,474	1,608	134	9.1%
	Elementary	4,174	4,665	491	11.8%

#### Notes:

<sup>(</sup>i) Employee jobs in the Public Sector include non-civil servant posts in Government Departments and direct employment by Government authorities, agencies and wholly-owned companies.

<sup>(</sup>ii) This nationality split presents problems of accuracy. Some employers classify all their British employees, including Gibraltarians, under the Other British category and since no personal details are provided it is not possible to differentiate between the two categories. This would result in an understatement of the Gibraltarians in employment.

## 1: Number of Employee Jobs, October 2014 & October 2015

**Table 1.2** Analysis of Full-Time Employee Jobs

		Full-Tin	ne	Change	
		2014	2015		%
	All Employee Jobs	21,084	22,508	1,424	6.8%
Sex	Male Female	13,388 7,696	14,547 7,961	1,159 265	8.7% 3.4%
Sector	Public (i) MoD Private	4,637 543 15,904	4,710 511 17,287	73 -32 1,383	1.6% -5.9% 8.7%
Nationality	Gibraltarian (ii) Other British (ii) Moroccan Spanish Other EU Other	9,293 4,527 313 4,445 1,971 535	9,274 4,591 318 5,495 2,383 447	-19 64 5 1,050 412 -88	-0.2% 1.4% 1.6% 23.6% 20.9% -16.4%
Industry	Shipbuilding Other Manufacture Electricity and Water Supply Construction Wholesale and Retail Trade Hotels and Restaurants Transport and Communication Financial Intermediation Real Estate & Business Activities Public Administration and Defence Education Health and Social Work Other Services	218 195 290 2,904 2,653 1,082 1,221 1,804 2,512 1,946 725 1,828 3,706	293 197 274 3,374 2,684 1,216 1,344 1,849 2,754 1,960 743 2,017 3,803	75 2 -16 470 31 134 123 45 242 14 18 189 97	34.4% 1.0% -5.5% 16.2% 1.2% 12.4% 10.1% 2.5% 9.6% 0.7% 2.5% 10.3% 2.6%
Occupation	Managers and Senior Officials Professional Associate Professional and Technical Administrative and Secretarial Skilled Trades Personal Service Sales and Customer Service Process, Plant & Machine Operatives Elementary	3,601 1,754 2,509 3,065 2,456 1,123 2,287 1,378 2,911	3,719 1,907 2,572 3,059 2,745 1,242 2,469 1,493 3,302	118 153 63 -6 289 119 182 115 391	3.3% 8.7% 2.5% -0.2% 11.8% 10.6% 8.0% 8.3% 13.4%

#### Notes:

<sup>(</sup>i) Employee jobs in the Public Sector include non-civil servant posts in Government Departments and direct employment by Government authorities, agencies and wholly-owned companies.

<sup>(</sup>ii) This nationality split presents problems of accuracy. Some employers classify all their British employees, including Gibraltarians, under the Other British category and since no personal details are provided it is not possible to differentiate between the two categories. This would result in an understatement of the Gibraltarians in employment.

## 1: Number of Employee Jobs, October 2014 & October 2015

**Table 1.3** Analysis of Part-Time Employee Jobs

		2014	2015		
			2015		%
Sex	All Employee Jobs	3,338	3,636	298	8.9%
	Male	820	1,037	217	26.5%
	Female	2,518	2,599	81	3.2%
Sector	Public (i)	755	814	59	7.8%
	MoD	46	39	-7	-15.2%
	Private	2,537	2,783	246	9.7%
	Gibraltarian (ii)	1,698	1,736	38	2.2%
	Other British (ii)	586	594	8	1.4%
	Moroccan	102	91	-11	-10.8%
	Spanish	720 156	918	198	27.5%
	Other EU Other	156 76	216 81	60 5	38.5% 6.6%
	Other	70	81	3	0.076
	Shipbuilding	5	4	-1	-20.0%
	Other Manufacture	28	29	1	3.6%
	Electricity and Water Supply	- 112	3 98	- -15	-13.3%
	Construction Wholesale and Retail Trade	113 592	98 614	-15 22	3.7%
	Hotels and Restaurants	452	547	95	21.0%
	Transport and Communication	160	205	45	28.1%
	Financial Intermediation	247	279	32	13.0%
	Real Estate & Business Activities	364	402	38	10.4%
	Public Administration and Defence	293	286	-7	-2.4%
	Education	314	337	23	7.3%
	Health and Social Work	333	358	25	7.5%
	Other Services	437	474	37	8.5%
Occupation	Managers and Senior Officials	226	256	30	13.3%
	Professional	105	120	15	14.3%
	Associate Professional and Technical	194	210	16	8.2%
	Administrative and Secretarial	621	598	-23	-3.7%
	Skilled Trades	120	152	32	26.7%
	Personal Service Sales and Customer Service	280 433	368 454	88 21	31.4% 4.8%
	Process, Plant & Machine Operatives	433 96	454 115	21 19	4.8% 19.8%
	Elementary	1,263	1,363	100	7.9%

#### Notes:

<sup>(</sup>i) Employee jobs in the Public Sector include non-civil servant posts in Government Departments and direct employment by Government authorities, agencies and wholly-owned companies.

<sup>(</sup>ii) This nationality split presents problems of accuracy. Some employers classify all their British employees, including Gibraltarians, under the Other British category and since no personal details are provided it is not possible to differentiate between the two categories. This would result in an understatement of the Gibraltarians in employment.

# Table 2.1 All Employee Jobs

	Male			
-	Public Sector	Ministry of Defence	Private Sector	Total
Gibraltarian	2,166	331	3,406	5,903
Other British	303	5	2,800	3,108
Moroccan	19	6	278	303
Spanish	103	6	4,029	4,138
Other EU	12	-	1,812	1,824
Other	5	1	302	308
Total	2,608	349	12,627	15,584

	Female			
	Public Sector	Ministry of Defence	Private Sector	Total
Gibraltarian	2,258	186	2,663	5,107
Other British	389	3	1,685	2,077
Moroccan	10	1	95	106
Spanish	240	8	2,027	2,275
Other EU	17	3	755	775
Other	2	-	218	220
Total	2,916	201	7,443	10,560

	Total			
	Public sector	Ministry of Defence	Private sector	Total
Gibraltarian	4,424	517	6,069	11,010
Other British	692	8	4,485	5,185
Moroccan	29	7	373	409
Spanish	343	14	6,056	6,413
Other EU	29	3	2,567	2,599
Other	7	1	520	528
Total	5,524	550	20,070	26,144

 Table 2.2
 Full-Time Weekly-Paid Employee Jobs

	Male			
	Public Sector	Ministry of Defence	Private Sector	Total
Gibraltarian	363	-	749	1,112
Other British	18	-	450	468
Moroccan	14	-	192	206
Spanish	29	-	1,601	1,630
Other EU	4	-	318	322
Other	-	-	65	65
Total	428	-	3,375	3,803

	Female			
	Public Sector	Ministry of Defence	Private Sector	Total
Gibraltarian	105	-	353	458
Other British	7	-	202	209
Moroccan	4	-	25	29
Spanish	14	-	688	702
Other EU	5	-	95	100
Other	-	-	50	50
Total	135	<u>-</u>	1,413	1,548

	Total			
	Public Sector	Ministry of Defence	Private Sector	Total
Gibraltarian	468	-	1,102	1,570
Other British	25	-	652	677
Moroccan	18	-	217	235
Spanish	43	-	2,289	2,332
Other EU	9	-	413	422
Other	-	-	115	115
Total	563	-	4,788	5,351

 Table 2.3
 Full-Time Monthly-Paid Employee Jobs

		Male		
	Public Sector	Ministry of Defence	Private Sector	Total
Gibraltarian	1,735	331	2,378	4,444
Other British	273	5	2,164	2,442
Moroccan	3	6	65	74
Spanish	66	6	2,076	2,148
Other EU	8	-	1,408	1,416
Other	4	1	215	220
Total	2,089	349	8,306	10,744

		Female			
	Public Sector	Ministry of Defence	Private Sector	Total	
Gibraltarian	1,554	151	1,555	3,260	
Other British	311	2	1,159	1,472	
Moroccan	2	1	6	9	
Spanish	183	7	825	1,015	
Other EU	7	1	537	545	
Other	1	-	111	112	
Total	2,058	162	4,193	6,413	

		Total			
	Public Sector	Ministry of Defence	Private Sector	Total	
Gibraltarian	3,289	482	3,933	7,704	
Other British	584	7	3,323	3,914	
Moroccan	5	7	71	83	
Spanish	249	13	2,901	3,163	
Other EU	15	1	1,945	1,961	
Other	5	1	326	332	
Total	4,147	511	12,499	17,157	

 Table 2.4
 "Frontier Worker" Employee Jobs

		Male			
	Public Sector	Ministry of Defence	Private Sector	Total	
Gibraltarian	7	7	146	160	
Other British	12	1	1,256	1,269	
Moroccan	-	-	20	20	
Spanish	48	4	3,759	3,811	
Other EU	-	-	1,447	1,447	
Other	-	-	98	98	
Total	67	12	6,726	6,805	

Female			
Public Sector	Ministry of Defence	Private Sector	Total
6	5	125	136
60	-	799	859
-	-	-	-
130	2	1,881	2,013
-	1	583	584
-	-	76	76
196	8	3,464	3,668
	6 60 - 130 - -	Public Sector Ministry of Defence  6 5 60 130 2 - 11 -	Public Sector         Ministry of Defence         Private Sector           6         5         125           60         -         799           -         -         -           130         2         1,881           -         1         583           -         76

	Total			
	Public Sector	Ministry of Defence	Private Sector	Total
Gibraltarian	13	12	271	296
Other British	72	1	2,055	2,128
Moroccan	-	-	20	20
Spanish	178	6	5,640	5,824
Other EU	-	1	2,030	2,031
Other	-	-	174	174
Total	263	20	10,190	10,473

**Table 3.1** Weekly-Paid Full-Time Adult Male Employee Jobs

		Employee Jobs	Average Weekly Hours	Average Weekly Earnings	Average Overtime Hours	Average Overtime Earnings
	All Full-Time Adult Males	3,781	44.4	£434.96	6.1	£80.08
Sector	Public	427	54.2	£707.71	13.0	£168.35
	MoD	-	-	-	-	-
	Private	3,354	43.2	£399.87	5.2	£68.73
Nationality	Gibraltarian	1,102	46.4	£524.45	7.5	£100.32
	Other British	462	41.5	£418.59	3.1	£40.41
	Moroccan	206	44.7	£403.82	7.0	£87.92
	Spanish	1,625	42.8	£363.40	4.9	£61.08
	Other EU	321	51.1	£564.33	11.5	£174.48
	Other	65	39.6	£311.59	2.2	£22.14
Industry	Shipbuilding	242	65.9	£844.07	23.9	£375.52
	Other Manufacture	42	38.3	£325.10	0.7	£6.78
	Electricity and Water Supply	=	-	-	-	-
	Construction	1,313	41.2	£408.14	3.6	£54.13
	Wholesale and Retail Trade	616	39.1	£332.57	1.3	£14.02
	Hotels and Restaurants	440	38.9	£284.47	1.6	£12.13
	Transport and Communication	279	53.4	£553.45	16.1	£180.91
	Financial Intermediation	6	35.2	£861.38	-	-
	Real Estate & Business Activities	451	42.5	£359.37	4.4	£42.52
	Public Administration and Defence	24	48.4	£547.40	11.4	£109.18
	Education	6	43.6	£455.77	6.6	£76.07
	Health and Social Work	81	62.5	£722.55	25.5	£279.81
	Other Services	281	50.5	£575.57	6.9	£104.72
Occupation	Managers and Senior Officials	212	39.3	£512.22	1.2	£15.77
·	Professional	28	41.1	£472.43	2.5	£39.41
	Associate Professional and Technical	62	48.7	£569.83	9.5	£117.83
	Administrative and Secretarial	86	42.0	£430.64	5.3	£67.06
	Skilled Trades	1,347	44.3	£454.79	6.1	£91.98
	Personal Service	39	41.7	£444.26	7.6	£90.47
	Sales and Customer Service	173	39.6	£281.51	1.6	£14.40
	Process, Plant & Machine Operatives	657	47.7	£500.47	9.3	£127.41
	Elementary	1,177	44.4	£374.76	5.7	£60.32

**Table 3.2** Weekly-Paid Full-Time Adult Female Employee Jobs

		Employee Jobs	Average Weekly Hours	Average Weekly Earnings	Average Overtime Hours	Average Overtime Earnings
	All Full-Time Adult Females	1,536	38.6	£294.95	2.5	£23.91
Sector	Public	135	50.7	£535.84	14.0	£141.07
	MoD	-	-	-	-	-
	Private	1,401	37.3	£270.87	1.4	£12.20
Nationality	Gibraltarian	450	39.9	£344.76	4.1	£41.27
	Other British	208	38.6	£319.72	2.9	£25.88
	Moroccan	29	39.8	£308.31	4.1	£46.56
	Spanish	700	37.9	£258.05	1.5	£12.61
	Other EU	100	38.7	£291.76	3.2	£27.46
	Other	49	35.0	£270.24	0.2	£1.69
Industry	Shipbuilding	-	-	-	-	-
•	Other Manufacture	25	36.9	£289.56	0.9	£5.97
	Electricity and Water Supply	-	-	-	-	-
	Construction	28	37.9	£394.85	1.4	£24.16
	Wholesale and Retail Trade	480	36.7	£270.69	0.9	£8.41
	Hotels and Restaurants	361	37.7	£253.03	1.4	£9.94
	Transport and Communication	28	35.5	£320.58	2.1	£26.47
	Financial Intermediation	8	37.3	£404.39	-	-
	Real Estate & Business Activities	387	38.6	£275.66	2.1	£19.83
	Public Administration and Defence	11	42.5	£415.33	5.5	£52.23
	Education	43	45.2	£424.83	9.1	£89.11
	Health and Social Work	97	51.4	£536.53	14.7	£144.86
	Other Services	68	35.3	£273.01	1.4	£14.94
Occupation	Managers and Senior Officials	80	37.4	£391.04	0.9	£5.95
	Professional	9	37.1	£386.01	0.3	£2.99
	Associate Professional and Technical	11	37.7	£309.63	-	-
	Administrative and Secretarial	160	36.2	£304.76	0.6	£7.99
	Skilled Trades	56	41.5	£348.76	4.7	£50.03
	Personal Service	80	37.5	£250.86	1.1	£8.90
	Sales and Customer Service	387	37.0	£257.60	1.0	£8.28
	Process, Plant & Machine Operatives	15	39.1	£423.51	3.6	£40.54
	Elementary	738	40.0	£299.07	4.1	£37.80

 Table 3.3
 Monthly-Paid Full-Time Adult Employee Jobs

		Adult Mal	e Jobs	Adult Female Jobs		
		Employee Jobs	Average Earnings	Employee Jobs	Average Earnings	
	Full-Time Adults	10,730	£3,068.28	6,400	£2,429.06	
	Public	2,083	£4,162.18	2,054	£2,933.17	
	MoD Private	349 8,298	£1,901.81 £2,837.65	162 4,184	£1,706.87 £2,207.81	
Nationality	Gibraltarian	4.422	C2 276 76	2 251	C2 464 44	
Nationality	Other British	4,432	£3,276.76	3,251	£2,464.44	
	Moroccan	2,442 74	£3,846.85 £1,555.44	1,469	£2,809.64 £1,035.17	
	Spanish	2,147	£1,555.44 £1,765.46	9 1,014	£1,035.17 £1,721.63	
	Other EU	2,147 1,415	£2,877.20	1,014 545	£2,498.87	
	Other	220	£4,190.94	112	£2,546.60	
Industry	Shipbuilding	50	£2,127.92	1	*	
,	Other Manufacture	100	£1,969.31	30	£1,990.35	
	Electricity and Water Supply	254	£4,275.23	20	£2,822.78	
	Construction	1,897	£1,840.33	120	£2,152.84	
	Wholesale and Retail Trade	1,043	£2,311.18	537	£1,671.03	
	Hotels and Restaurants	259	£1,722.94	152	£1,270.17	
	Transport and Communication	818	£2,837.70	218	£2,219.71	
	Financial Intermediation	853	£4,492.22	980	£2,634.71	
	Real Estate & Business Activities	1,228	£2,909.14	671	£2,274.45	
	Public Administration and Defence	1,242	£3,518.91	676	£2,667.71	
	Education	168	£3,454.72	524	£2,802.05	
	Health and Social Work	544	£3,893.12	1,294	£2,458.35	
	Other Services	2,274	£3,605.44	1,177	£2,572.40	
Occupation	Managers and Senior Officials	2,458	£4,983.30	969	£3,645.13	
	Professional	1,094	£4,052.42	775	£3,099.29	
	Associate Professional & Technical	1,669	£3,298.44	829	£3,099.10	
	Administrative and Secretarial	897	£2,360.33	1,909	£2,043.58	
	Skilled Trades	1,300	£1,789.32	32	£1,585.16	
	Personal Service	322	£1,752.25	798	£1,541.02	
	Sales and Customer Service	1,078	£2,246.00	827	£1,812.63	
	Process, Plant & Machine Operatives	793	£1,964.47	26	£1,986.18	
	Elementary	1,119	£1,407.21	235	£1,279.65	

 Table 3.4
 Weekly-Paid Part-Time Adult Male Employee Jobs

		Employee Jobs	Average Weekly Hours	Average Weekly Earnings
	Part-Time Adult Males	481	18.6	£164.99
Sector	Public	21	29.5	£343.22
	MoD Private	460	18.1	£156.35
Nationality	Gibraltarian	114	19.4	£198.65
,	Other British	88	18.7	£157.00
	Moroccan	17	17.4	£136.19
	Spanish	184	17.6	£152.67
	Other EU	63	19.5	£138.22
	Other	15	21.8	£236.67
Industry	Shipbuilding	1	*	*
,	Other Manufacture	6	21.8	£219.92
	Electricity and Water Supply	-	_	-
	Construction	41	19.6	£298.71
	Wholesale and Retail Trade	115	18.2	£154.26
	Hotels and Restaurants	193	18.2	£124.95
	Transport and Communication	47	22.5	£208.90
	Financial Intermediation	5	23.2	£160.77
	Real Estate & Business Activities	36	15.5	£167.41
	Public Administration and Defence	3	25.0	£172.65
	Education	9	11.6	£85.62
	Health and Social Work	9	24.2	£394.36
	Other Services	16	18.1	£119.41
Occupation	Managers and Senior Officials	23	19.4	£240.19
	Professional	1	*	*
	Associate Professional & Technical	2	17.5	£185.34
	Administrative and Secretarial	28	18.6	£186.74
	Skilled Trades	78	19.2	£172.30
	Personal Service	27	21.8	£198.27
	Sales and Customer Service	33	16.8	£119.97
	Process, Plant & Machine Operatives	52	19.8	£173.27
	Elementary	237	18.1	£153.18

 Table 3.5
 Weekly-Paid Part-Time Adult Female Employee Jobs

		Employee Jobs	Average Weekly Hours	Average Weekly Earnings
	Part-Time Adult Females	1,049	18.8	£153.87
Sector	Public	233	21.6	£231.80
	MoD	-	-	-
	Private	816	17.9	£130.65
Nationality	Gibraltarian	416	19.2	£178.54
	Other British	132	20.2	£167.61
	Moroccan	65	13.2	£89.02
	Spanish	331	18.5	£132.44
	Other EU	58	18.7	£137.38
	Other	47	20.3	£156.20
Industry	Shipbuilding	2	17.5	£126.25
,	Other Manufacture	11	16.4	£135.72
	Electricity and Water Supply	_	-	-
	Construction	14	17.8	£209.64
	Wholesale and Retail Trade	240	19.9	£159.81
	Hotels and Restaurants	242	17.7	£115.34
	Transport and Communication	19	18.2	£137.46
	Financial Intermediation	7	19.1	£141.81
	Real Estate & Business Activities	139	18.2	£128.35
	Public Administration and Defence	6	37.3	£321.21
	Education	181	19.5	£195.62
	Health and Social Work	72	24.2	£281.21
	Other Services	116	14.1	£90.64
Occupation	Managers and Senior Officials	25	17.4	£210.09
Gecapation	Professional	2	13.5	£146.77
	Associate Professional & Technical	7	19.3	£211.49
	Administrative and Secretarial	, 77	19.6	£173.86
	Skilled Trades	25	17.8	£129.47
	Personal Service	65	18.2	£129.50
	Sales and Customer Service	185	19.8	£143.50
	Process, Plant & Machine Operatives	5	13.8	£100.37
	Elementary	658	18.6	£155.42

 Table 3.6
 Monthly-Paid Part-Time Adult Employee Jobs

		Adult Mal	e Jobs	Adult Female Jobs		
		Employee Jobs	Average Earnings	nployee Jobs	Average Earnings	
	Part-Time Adults	544	£1,190.73	1,539	£1,137.42	
Sector	Public	69	£1,654.56	486	£1,121.52	
	MoD	-	-	39	£1,042.67	
	Private	475	£1,120.39	1,014	£1,148.60	
Nationality	Gibraltarian	226	£1,124.06	964	£1,075.11	
	Other British	105	£1,656.10	264	£1,430.05	
	Moroccan	6	£839.42	3	£481.25	
	Spanish	176	£925.39	226	£958.69	
	Other EU	23	£1,643.90	71	£1,543.17	
	Other	8	£1,339.47	11	£760.83	
Industry	Shipbuilding	1	*	-	-	
	Other Manufacture	3	£530.00	9	£806.77	
	Electricity and Water Supply	2	£500.00	1	*	
	Construction	23	£1,108.26	20	£1,007.64	
	Wholesale and Retail Trade	69	£873.62	188	£890.67	
	Hotels and Restaurants	55	£722.67	50	£680.55	
	Transport and Communication	74	£808.45	63	£1,161.42	
	Financial Intermediation	39	£2,278.48	228	£1,627.43	
	Real Estate & Business Activities	65	£1,472.87	160	£1,235.63	
	Public Administration and Defence	7	£1,616.00	270	£577.08	
	Education	25	£1,681.04	119	£946.16	
	Health and Social Work	38	£2,159.62	237	£1,653.16	
	Other Services	143	£944.20	194	£1,099.42	
Occupation	Managers and Senior Officials	77	£2,216.65	131	£1,949.01	
	Professional	46	£2,080.83	71	£1,558.02	
	Associate Professional & Technical	89	£1,018.74	108	£1,842.96	
	Administrative and Secretarial	36	£955.81	455	£1,251.45	
	Skilled Trades	42	£672.12	7	£527.45	
	Personal Service	46	£1,116.15	229	£1,102.90	
	Sales and Customer Service	43	£1,076.75	191	£956.47	
	Process, Plant & Machine Operatives	55	£832.10	2	£937.47	
	Elementary	110	£729.81	345	£485.80	

# 4: All Employee Jobs, October 2015

 Table 4.1
 All Employee Jobs by Industry, Sex and Nationality

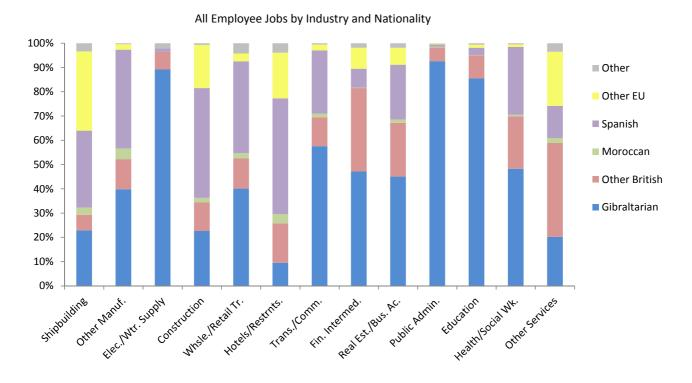
	Male								
	Gibraltarian	Other British	Moroccan	Spanish	Other EU	Other	Total		
Shipbuilding	67	17	9	94	97	10	294		
Other Manuf.	46	21	9	72	3	-	151		
Elec./Wtr. Supply	226	20	-	4	-	6	256		
Construction	685	372	64	1,538	609	22	3,290		
Whsle./Retail Tr.	739	233	64	706	51	54	1,847		
Hotels/Restrnts.	88	155	51	424	184	52	954		
Trans./Comm.	674	141	23	351	24	7	1,220		
Fin. Intermed.	360	349	3	75	90	26	903		
Real Est./Bus. Ac.	743	442	29	395	143	37	1,789		
Public Admin.	1,172	87	8	8	3	2	1,280		
Education	178	20	-	5	3	2	208		
Health/Social Wk.	341	158	7	161	5	2	674		
Other Services	584	1,093	36	305	612	88	2,718		
Total	5,903	3,108	303	4,138	1,824	308	15,584		

		Female								
	Gibraltarian	Other British	Moroccan	Spanish	Other EU	Other	Total			
Shipbuilding	1	2	_	-	-	-	3			
Other Manuf.	44	7	1	20	2	1	75			
Elec./Wtr. Supply	21	-	-	-	-	-	21			
Construction	100	37	1	32	11	1	182			
Whsle./Retail Tr.	584	176	9	540	57	85	1,451			
Hotels/Restrnts.	79	133	16	417	147	17	809			
Trans./Comm.	218	43	-	54	12	2	329			
Fin. Intermed.	644	381	2	90	94	14	1,225			
Real Est./Bus. Ac.	679	257	15	317	77	22	1,367			
Public Admin.	907	39	1	13	5	1	966			
Education	745	83	2	27	10	5	872			
Health/Social Wk.	805	356	8	503	20	9	1,701			
Other Services	280	563	51	262	340	63	1,559			
Total	5,107	2,077	106	2,275	775	220	10,560			

## 4: All Employee Jobs, October 2015

Table 4.2 All Employee Jobs by Industry and Nationality

	Gibraltarian	Other British	Moroccan	Spanish	Other EU	Other	Total
Shipbuilding	68	19	9	94	97	10	297
Other Manufacture	90	28	10	92	5	10	226
	247	20	_		_		277
Electricity and Water Supply			-	4	-	6	
Construction	785	409	65	1,570	620	23	3,472
Wholesale and Retail Trade	1,323	409	73	1,246	108	139	3,298
Hotels and Restaurants	167	288	67	841	331	69	1,763
Transport and Communication	892	184	23	405	36	9	1,549
Financial Intermediation	1,004	730	5	165	184	40	2,128
Real Estate & Business Activities	1,422	699	44	712	220	59	3,156
Public Administration	2,079	126	9	21	8	3	2,246
Education	923	103	2	32	13	7	1,080
Health and Social Work	1,146	514	15	664	25	11	2,375
Other Services	864	1,656	87	567	952	151	4,277
Total	11,010	5,185	409	6,413	2,599	528	26,144



# 5: All Employee Jobs, Public Sector and Ministry of Defence, October 2015

Table 5.1 All Employee Jobs in the Public Sector by Industry, Sex and Nationality

		Male							
	Gibraltarian	Other British	Moroccan	Spanish	Other EU	Other	Total		
Elec./Wtr. Supply	149	7	-	3	_	2	161		
Construction	288	13	4	16	2	-	323		
Trans./Comm.	183	14	7	13	1	2	220		
Fin. Intermed.	29	-	-	-	-	-	29		
Real Est./Bus. Ac.	97	41	-	-	1	-	139		
Public Admin.	815	66	2	1	2	1	887		
Education	160	8	-	1	1	-	170		
Health/Social Wk.	306	144	6	68	5	-	529		
Other Services	139	10	-	1	-	-	150		
Total	2,166	303	19	103	12	5	2,608		

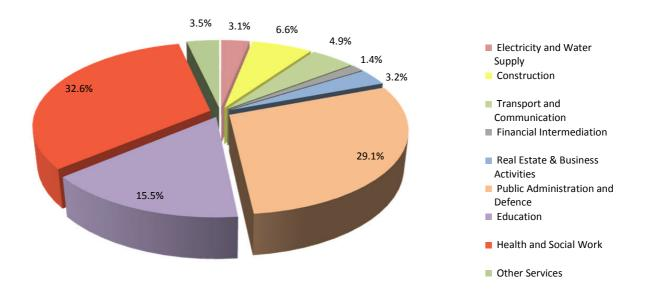
	Female								
	Gibraltarian	Other British	Moroccan	Spanish	Other EU	Other	Total		
Elec./Wtr. Supply	10	_	_	-	_	_	10		
Construction	42	1	-	-	-	-	43		
Trans./Comm.	42	5	-	1	-	-	48		
Fin. Intermed.	49	1	-	-	-	-	50		
Real Est./Bus. Ac.	34	5	-	1	-	-	40		
Public Admin.	689	26	-	3	1	-	719		
Education	649	30	2	4	2	1	688		
Health/Social Wk.	700	318	8	231	14	1	1,272		
Other Services	43	3	-	-	-	-	46		
Total	2,258	389	10	240	17	2	2,916		

5: All Employee Jobs, Public Sector and Ministry of Defence, October 2015

 Table 5.2
 All Employee Jobs in the Public Sector by Industry and Nationality

		Total							
	Gibraltarian	Other British	Moroccan	Spanish	Other EU	Other	Total		
Electricity and Water Supply	159	7	-	3	-	2	171		
Construction	330	14	4	16	2	-	366		
Transport and Communication	225	19	7	14	1	2	268		
Financial Intermediation	78	1	-	-	-	-	79		
Real Estate & Business Activities	131	46	-	1	1	-	179		
Public Administration and Defence	1,504	92	2	4	3	1	1,606		
Education	809	38	2	5	3	1	858		
Health and Social Work	1,006	462	14	299	19	1	1,801		
Other Services	182	13	-	1	-	-	196		
Total	4,424	692	29	343	29	7	5,524		

All Employee Jobs by Industry, Public Sector



5: All Employee Jobs, Public Sector and Ministry of Defence, October 2015

 Table 5.3
 All Employee Jobs in the Public Sector by Sex and Nationality

	Governm	Government Departments		Statutory Authorities and Agencies			Wholly-Owned Government Companies		
	Male	Female	Total	Male	Female	Total	Male	Female	Total
Gibraltarian	1,039	1,201	2,240	731	753	1,484	396	304	700
Other British	74	58	132	165	313	478	64	18	82
Moroccan	1	2	3	7	8	15	11	-	11
Spanish	2	7	9	71	231	302	30	2	32
Other EU	3	4	7	4	13	17	5	-	5
Other	2	2	4	2	-	2	1	-	1
Total	1,121	1,274	2,395	980	1,318	2,298	507	324	831

		All
	Male	Female
Gibraltarian	2,166	2,258
Other British	303	389
Moroccan	19	10
Spanish	103	240
Other EU	12	17
Other	5	2
Total	2,608	2,916

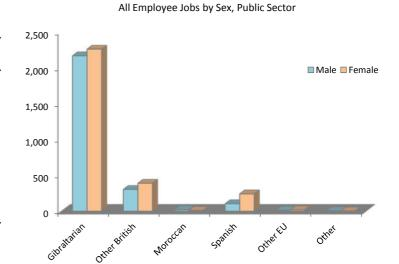


 Table 5.4
 All Employee Jobs in Ministry of Defence by Sex and Nationality

	Public Administration and Defence				
	Male	Female	Total		
Gibraltarian	331	186	517		
Other British	5	3	8		
Moroccan	6	1	7		
Spanish	6	8	14		
Other EU	-	3	3		
Other	1	-	1		
Total	349	201	550		

6: Full-Time Employee Jobs by Industry, Sex and Nationality, Public Sector, October 2015

**Table 6.1** Full-Time Employee Jobs in Government Departments by Industry, Sex and Nationality

	Male							
	Gibraltarian	Other British	Moroccan	Spanish	Other EU	Other	Total	
Shipbuilding	-	-	-	-	-	-	_	
Other Manuf.	-	-	-	-	-	-	_	
Elec/Wtr Supply	-	-	-	-	-	-	_	
Construction	3	-	-	-	-	-	3	
Whsle/Retail Tr.	-	-	-	-	-	-	_	
Hotels/Restrnts.	-	-	-	-	-	-	-	
Trans/Comm.	63	6	-	-	-	1	70	
Fin. Intermed.	-	-	-	-	-	-	_	
Real Est./Bus.Ac.	-	-	-	-	-	-	_	
Public Admin.	767	59	1	1	2	1	831	
Education	138	3	-	1	-	-	142	
Health/Social Wk.	6	1	-	-	1	-	8	
Other Services	35	3	-	-	-	-	38	
Total	1,012	72	1	2	3	2	1,092	

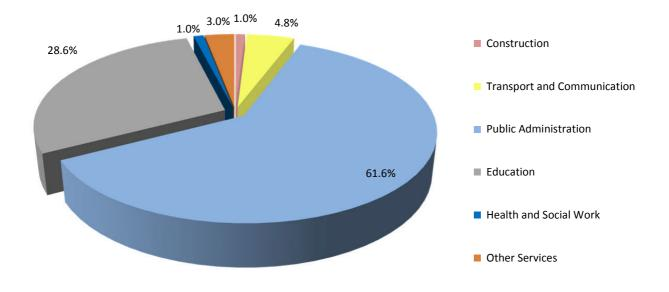
	Female							
	Gibraltarian	Other British	Moroccan	Spanish	Other EU	Other	Total	
Shipbuilding	-	_	_	_	_	_	-	
Other Manuf.	-	-	-	-	-	-	-	
Elec/Wtr Supply	-	-	-	-	-	-	-	
Construction	17	-	-	-	-	-	17	
Whsle/Retail Tr.	-	-	-	-	-	-	-	
Hotels/Restrnts.	-	-	-	-	-	-	-	
Trans/Comm.	30	1	-	-	-	-	31	
Fin. Intermed.	-	-	-	-	-	-	-	
Real Est./Bus.Ac.	-	-	-	-	-	-	-	
Public Admin.	441	23	-	1	1	-	466	
Education	437	22	-	-	1	1	461	
Health/Social Wk.	8	4	-	-	1	-	13	
Other Services	24	1	-	-	-	-	25	
Total	957	51		1	3	1	1,013	

6: Full-Time Employee Jobs by Industry, Sex and Nationality, Public Sector, October 2015

**Table 6.2** Full-Time Employee Jobs in Government Departments by Industry and Nationality

	Total						
	Gibraltarian	Other British	Moroccan	Spanish	Other EU	Other	Total
Shipbuilding	-	-	-	-	-	-	_
Other Manufacture	-	-	-	-	-	-	-
Electricity and Water Supply	-	-	-	-	-	-	-
Construction	20	-	-	-	-	-	20
Wholesale and Retail Trade	-	-	-	-	-	-	-
Hotels and Restaurants	-	-	-	-	-	-	-
Transport and Communication	93	7	-	-	-	1	101
Financial Intermediation	-	-	-	-	-	-	-
Real Estate & Business Activities	-	-	-	-	-	-	-
Public Administration	1,208	82	1	2	3	1	1,297
Education	575	25	-	1	1	1	603
Health and Social Work	14	5	-	-	2	-	21
Other Services	59	4	-	-	-	-	63
Total	1,969	123	1	3	6	3	2,105

All Full-Time Employee Jobs by Industry, Government Departments



**Table 6.3** Full-Time Employee Jobs in Statutory Authorities and Agencies by Industry, Sex and Nationality

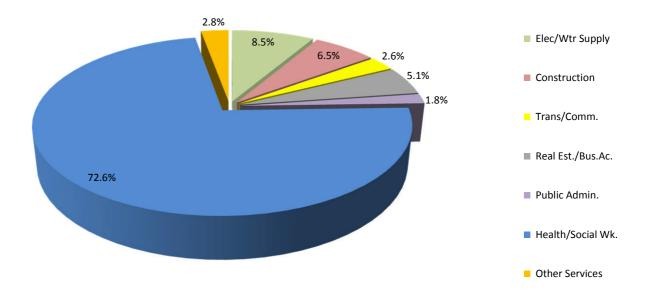
				Male			
	Gibraltarian	Other British	Moroccan	Spanish	Other EU	Other	Total
Shipbuilding	-	_	-	_	-	_	_
Other Manuf.	-	-	-	-	-	-	-
Elec/Wtr Supply	148	7	-	3	-	2	160
Construction	120	2	1	_	-	-	123
Whsle/Retail Tr.	-	-	-	-	-	-	-
Hotels/Restrnts.	-	-	_	_	-	-	-
Trans/Comm.	43	3	_	_	-	-	46
Fin. Intermed.	-	-	_	_	-	-	-
Real Est./Bus.Ac.	67	11	_	_	-	-	78
Public Admin.	20	2	-	_	-	-	22
Education	-	-	_	_	-	-	-
Health/Social Wk.	275	131	4	61	4	-	475
Other Services	42	-	-	-	-	-	42
Total	715	156	5	64	4	2	946

		Female								
	Gibraltarian	Other British	Moroccan	Spanish	Other EU	Other	Total			
Shipbuilding	-	_	-	_	-	-	_			
Other Manuf.	-	-	-	_	-	_	-			
Elec/Wtr Supply	10	-	-	_	-	-	10			
Construction	7	-	-	-	-	-	7			
Whsle/Retail Tr.	-	-	-	-	-	-	-			
Hotels/Restrnts.	-	-	-	-	-	-	-			
Trans/Comm.	3	4	-	-	-	-	7			
Fin. Intermed.	-	-	-	-	-	-	-			
Real Est./Bus.Ac.	23	2	-	-	-	-	25			
Public Admin.	13	1	-	-	-	-	14			
Education	-	-	-	-	-	-	-			
Health/Social Wk.	531	242	6	195	9	-	983			
Other Services	14	1	-	-	-	-	15			
Total	601	250	6	195	9	-	1,061			

**Table 6.4** Full-Time Employee Jobs in Statutory Authorities and Agencies by Industry and Nationality

		Total									
	Gibraltarian	Other British	Moroccan	Spanish	Other EU	Other	Total				
Shipbuilding	_	-	-	_	-	-	-				
Other Manufacture	-	-	-	-	-	-	-				
Electricity and Water Supply	158	7	-	3	-	2	170				
Construction	127	2	1	-	-	-	130				
Wholesale and Retail Trade	-	-	-	-	-	-	-				
Hotels and Restaurants	-	-	-	-	-	-	-				
Transport and Communication	46	7	-	-	-	-	53				
Financial Intermediation	-	-	-	-	-	-	-				
Real Estate & Business Activities	90	13	-	-	-	-	103				
Public Administration	33	3	-	-	-	-	36				
Education	-	-	-	-	-	-	-				
Health and Social Work	806	373	10	256	13	-	1,458				
Other Services	56	1	-	-	-	-	57				
Total	1,316	406	11	259	13	2	2,007				

All Full-Time Employee Jobs by Industry, Statutory Authorities



**Table 6.5** Full-Time Employee Jobs in Wholly-Owned Government Companies by Industry, Sex and Nationality

			Male				
	Gibraltarian	Other British	Moroccan	Spanish	Other EU	Other	Total
Shipbuilding	-	-	_	_	-	_	_
Other Manuf.	-	_	-	-	-	-	-
Elec/Wtr Supply	1	-	-	-	-	-	1
Construction	165	11	3	16	2	-	197
Whsle/Retail Tr.	-	-	-	-	-	-	-
Hotels/Restrnts.	-	-	-	-	-	-	-
Trans/Comm.	54	4	7	12	1	-	78
Fin. Intermed.	29	-	-	-	-	-	29
Real Est./Bus.Ac.	30	30	-	-	1	-	61
Public Admin.	21	4	1	-	-	-	26
Education	4	4	-	-	1	-	9
Health/Social Wk.	5	3	-	-	-	-	8
Other Services	62	7	-	1	-	-	70
Total	371	63	11	29	5	-	479

			Female				
	Gibraltarian	Other British	Moroccan	Spanish	Other EU	Other	Total
Shipbuilding	-	-	-	-	-	-	_
Other Manuf.	-	-	-	-	-	-	-
Elec/Wtr Supply	-	-	-	-	-	-	-
Construction	13	1	-	-	-	-	14
Whsle/Retail Tr.	-	-	-	-	-	-	-
Hotels/Restrnts.	-	-	-	-	-	-	-
Trans/Comm.	7	-	-	1	-	-	8
Fin. Intermed.	49	1	-	-	-	-	50
Real Est./Bus.Ac.	11	3	-	-	-	-	14
Public Admin.	9	2	-	-	-	-	11
Education	4	2	-	-	-	-	6
Health/Social Wk.	7	8	-	-	-	-	15
Other Services	1	-	-	-	-	-	1
Total	101	17	-	1	-	-	119

**Table 6.6** Full-Time Employee Jobs in Wholly-Owned Government Companies by Industry and Nationality

	Total								
	Gibraltarian	Other British	Moroccan	Spanish O	ther EU	Other	Total		
Shipbuilding	-	-	-	_	_	-	_		
Other Manufacture	-	-	-	-	-	-	-		
Electricity and Water Supply	1	-	-	-	-	-	1		
Construction	178	12	3	16	2	-	211		
Wholesale and Retail Trade	-	-	-	-	-	-	-		
Hotels and Restaurants	-	-	-	-	-	-	-		
Transport and Communication	61	4	7	13	1	-	86		
Financial Intermediation	78	1	-	-	-	-	79		
Real Estate & Business Activities	41	33	-	-	1	-	75		
Public Administration	30	6	1	-	-	-	37		
Education	8	6	-	-	1	-	15		
Health and Social Work	12	11	-	-	-	-	23		
Other Services	63	7	-	1	-	-	71		
Total	472	80	11	30	5	-	598		

All Full-Time Employee Jobs by Industry, Wholly-Owned Government Companies

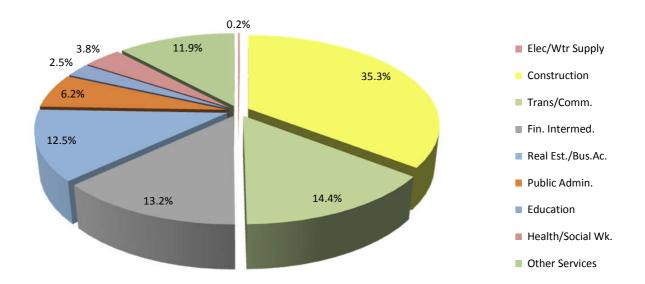
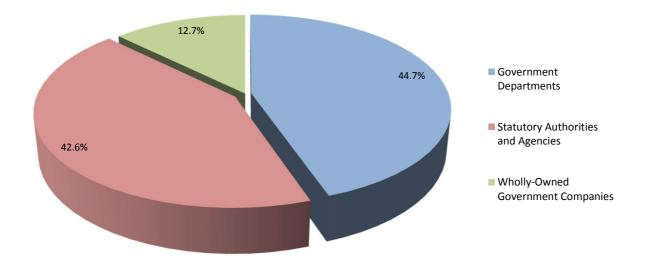


 Table 6.7
 Full-Time Employee Jobs in the Public Sector by Nationality

	Gibraltarian	Other British	Moroccan	Spanish	Other EU	Other	Total
Government Departments	1,969	123	1	3	6	3	2,105
Statutory Authorities and Agencies	1,316	406	11	259	13	2	2,007
Wholly-Owned Government Companies	472	80	11	30	5	-	598
Total	3,757	609	23	292	24	5	4,710

Full-Time Employee Jobs, Public Sector



**Table 7.1** Part-Time Employee Jobs in Government Departments by Industry, Sex and Nationality

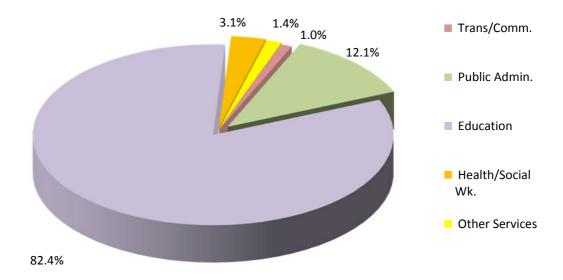
			I	Male			
	Gibraltarian	Other British	Moroccan	Spanish	Other EU	Other	Total
Shipbuilding	-	-	-	-	-	-	-
Other Manuf.	-	-	-	-	-	-	-
Elec/Wtr Supply	-	-	-	-	-	-	-
Construction	-	-	-	-	-	-	-
Whsle/Retail Tr.	-	-	-	-	-	-	-
Hotels and Restaurants	-	-	-	_	-	_	-
Trans/Comm.	2	-	-	-	-	-	2
Fin. Intermed.	-	-	-	-	-	-	-
Real Est./Bus.Ac.	-	-	-	-	-	-	-
Public Admin.	5	1	-	_	-	_	6
Education	17	1	-	_	-	_	18
Health/Social Wk.	3	-	-	_	-	_	3
Other Services	-	-	-	-	-	-	-
Total	27	2	-	-	-	-	29

			Fe	emale			
	Gibraltarian	Other British	Moroccan	Spanish	Other EU	Other	Total
Shipbuilding	-	_	_	-	-	-	_
Other Manuf.	-	-	-	-	_	_	-
Elec/Wtr Supply	-	-	-	-	-	-	-
Construction	-	-	-	-	-	-	-
Whsle/Retail Tr.	-	-	-	-	-	-	-
Hotels/Restrnts.	-	-	-	-	-	-	-
Trans/Comm.	1	-	-	-	-	-	1
Fin. Intermed.	-	-	-	-	-	-	-
Real Est./Bus.Ac.	-	-	-	-	-	-	-
Public Admin.	27	-	-	2	-	-	29
Education	208	6	2	4	1	-	221
Health/Social Wk.	5	-	-	-	-	1	6
Other Services	3	1	-	-	-	-	4
Total	244	7	2	6	1	1	261

**Table 7.2** Part-Time Employee Jobs in Government Departments by Industry and Nationality

			Total	l			
	Gibraltarian	Other British	Moroccan	Spanish	Other EU	Other	Total
Shipbuilding	-	-	-	-	-	-	_
Other Manufacture	-	-	-	-	-	-	-
Electricity and Water Supply	-	-	-	-	-	-	-
Construction	-	-	-	-	-	-	-
Wholesale and Retail Trade	-	-	-	-	-	-	-
Hotels and Restaurants	-	-	-	-	-	-	-
Transport and Communication	3	-	-	-	-	-	3
Financial Intermediation	-	-	-	-	-	-	-
Real Estate & Business Activities	-	-	-	-	-	-	-
Public Administration	32	1	-	2	-	-	35
Education	225	7	2	4	1	-	239
Health and Social Work	8	-	-	-	-	1	9
Other Services	3	1	-	-	-	-	4
Total	271	9	2	6	1	1	290

Part-Time Employee Jobs by Industry, Government Departments



**Table 7.3** Part-Time Employee Jobs in Statutory Authorities and Agencies by Industry, Sex and Nationality

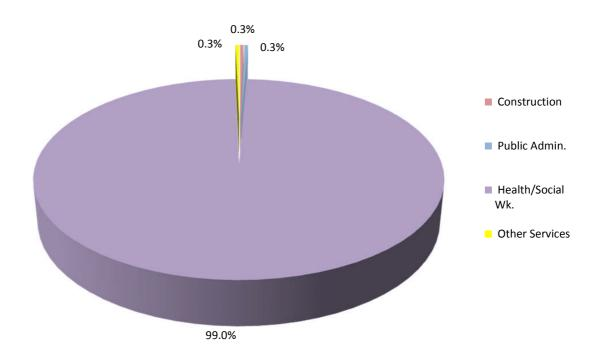
		Male									
	Gibraltarian	Other British	Moroccan	Spanish	Other EU	Other	Total				
Shipbuilding	-	-	_	_	-	_	_				
Other Manuf.	-	-	-	-	-	-	-				
Elec/Wtr Supply	-	-	_	-	-	-	-				
Construction	-	-	-	-	-	-	-				
Whsle/Retail Tr.	-	-	-	-	-	-	-				
Hotels/Restrnts.	-	-	-	-	-	-	-				
Trans/Comm.	-	-	-	-	-	-	-				
Fin. Intermed.	-	-	-	-	-	-	-				
Real Est./Bus.Ac.	-	-	-	-	-	-	-				
Public Admin.	-	-	-	-	-	-	-				
Education	-	-	-	-	-	-	-				
Health/Social Wk.	16	9	2	7	-	-	34				
Other Services	-	-	-	-	-	-	-				
Total	16	9	2	7	-	-	34				

			Fer	male			
	Gibraltarian	Other British	Moroccan	Spanish	Other EU	Other	Total
Shipbuilding	-	_	-	_	_	_	_
Other Manuf.	-	-	_	-	-	-	-
Elec/Wtr Supply	-	-	-	-	-	-	-
Construction	1	-	-	-	-	-	1
Whsle/Retail Tr.	-	-	-	-	-	-	-
Hotels/Restrnts.	-	-	-	-	-	-	-
Trans/Comm.	-	-	-	-	-	-	-
Fin. Intermed.	-	-	-	-	-	-	-
Real Est./Bus.Ac.	-	-	-	-	-	-	-
Public Admin.	1	-	-	-	-	-	1
Education	-	-	-	-	-	-	-
Health/Social Wk.	149	63	2	36	4	-	254
Other Services	1	-	-	-	-	-	1
Total	152	63	2	36	4	-	257

**Table 7.4** Part-Time Employee Jobs in Statutory Authorities and Agencies by Industry and Nationality

			Total				
	Gibraltarian	Other British	Moroccan	Spanish	Other EU	Other	Total
Shipbuilding	-	-	-	-	-	-	_
Other Manufacture	-	-	-	-	-	-	-
Electricity and Water Supply	-	-	-	-	-	-	-
Construction	1	-	-	-	-	-	1
Wholesale and Retail Trade	-	-	-	-	-	-	-
Hotels and Restaurants	-	-	-	-	-	-	-
Transport and Communication	-	-	-	-	-	-	-
Financial Intermediation	-	-	-	-	-	-	-
Real Estate & Business Activities	-	-	-	-	-	-	-
Public Administration	1	-	-	-	-	-	1
Education	-	-	-	-	-	-	-
Health and Social Work	165	72	4	43	4	-	288
Other Services	1	-	-	-	-	-	1
Total	168	72	4	43	4	-	291

Part-Time Employee Jobs by Industry, Statutory Authorities and Agencies



**Table 7.5** Part-Time Employee Jobs in Wholly-Owned Government Companies by Industry, Sex and Nationality

	Male								
	Gibraltarian	Other British	Moroccan	Spanish	Other EU	Other	Total		
Shipbuilding	-	-	_	-	_	_	_		
Other Manuf.	-	-	-	_	-	_	-		
Elec/Wtr Supply	-	-	-	-	-	-	-		
Construction	-	-	-	-	-	-	-		
Whsle/Retail Tr.	-	-	-	-	-	-	-		
Hotels/Restrnts.	-	-	-	-	-	-	-		
Trans/Comm.	21	1	-	1	-	1	24		
Fin. Intermed.	-	-	-	-	-	-	-		
Real Est./Bus.Ac.	-	-	-	-	-	-	-		
Public Admin.	2	-	-	-	-	-	2		
Education	1	-	-	-	-	-	1		
Health/Social Wk.	1	-	-	-	-	-	1		
Other Services	-	-	-	-	-	-	-		
Total	25	1	-	1	-	1	28		

			Fem	ale			
	Gibraltarian	Other British	Moroccan	Spanish	Other EU	Other	Total
Shipbuilding	_	_	-	-	-	_	_
Other Manuf.	-	-	-	-	-	-	-
Elec/Wtr Supply	-	-	-	-	-	-	_
Construction	4	-	-	-	-	-	4
Whsle/Retail Tr.	-	-	-	-	-	-	-
Hotels/Restrnts.	-	-	-	-	-	-	-
Trans/Comm.	1	-	-	-	-	-	1
Fin. Intermed.	-	-	-	-	-	-	-
Real Est./Bus.Ac.	-	-	-	1	-	-	1
Public Admin.	198	-	-	-	-	-	198
Education	-	-	-	-	-	-	-
Health/Social Wk.	-	1	-	-	-	-	1
Other Services	-	-	-	-	-	-	-
Total	203	1	-	1	-	-	205

**Table 7.6** Part-Time Employee Jobs in Wholly-Owned Government Companies by Industry and Nationality

			-	Total			
	Gibraltarian	Other British	Moroccan	Spanish	Other EU	Other	Total
Shipbuilding	-	-	-	-	-	-	_
Other Manufacture	-	_	-	-	-	-	-
Electricity and Water Supply	-	-	-	-	-	-	-
Construction	4	-	-	-	-	-	4
Wholesale and Retail Trade	-	-	-	-	-	-	-
Hotels and Restaurants	-	-	-	-	-	-	-
Transport and Communication	22	1	-	1	-	1	25
Financial Intermediation	-	-	-	-	-	-	-
Real Estate & Business Activities	-	-	-	1	-	-	1
Public Administration	200	-	-	-	-	-	200
Education	1	-	-	-	-	-	1
Health and Social Work	1	1	-	-	-	-	2
Other Services	-	-	-	-	-	-	-
Total	228	2	-	2	-	1	233

Part-Time Employee Jobs by Industry, Wholly-Owned Government Companies

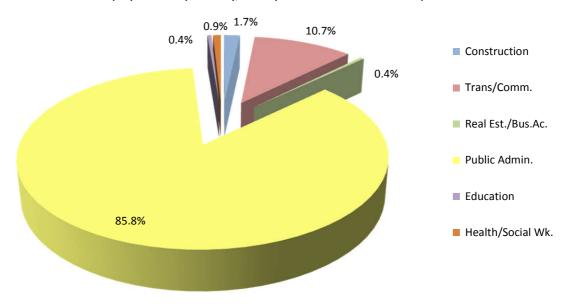


 Table 7.7
 Part-Time Employee Jobs in the Public Sector by Nationality

	Gibraltarian	Other British	Moroccan	Spanish	Other EU	Other	Total
Government Departments	271	9	2	6	1	1	290
Statutory Authorities and Agencies	168	72	4	43	4	-	291
Wholly-Owned Government Companies	228	2	-	2	-	1	233
Total	667	83	6	51	5	2	814

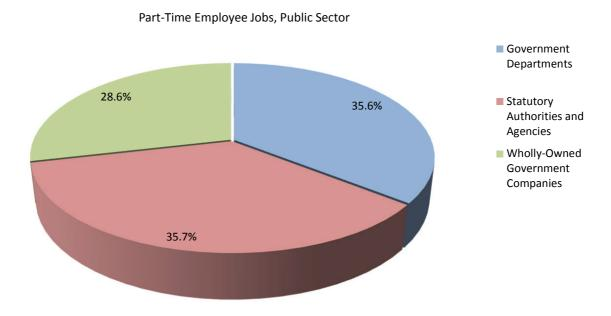


Table 8.1 All Employee Jobs in the Private Sector by Industry, Sex and Nationality

			I	Male			
	Gibraltarian	Other British	Moroccan	Spanish	Other EU	Other	Total
Shipbuilding	67	17	9	94	97	10	294
Other Manuf.	46	21	9	72	3	-	151
Elec/Wtr Supply	77	13	-	1	-	4	95
Construction	397	359	60	1,522	607	22	2,967
Whsle/Retail Tr.	739	233	64	706	51	54	1,847
Hotels/Restrnts.	88	155	51	424	184	52	954
Trans/Comm.	491	127	16	338	23	5	1,000
Fin. Intermed.	331	349	3	75	90	26	874
Real Est./Bus.Ac.	646	401	29	395	142	37	1,650
Public Admin.	26	16	-	1	1	-	44
Education	18	12	-	4	2	2	38
Health/Social Wk.	35	14	1	93	-	2	145
Other Services	445	1,083	36	304	612	88	2,568
Total	3,406	2,800	278	4,029	1,812	302	12,627

			F	emale			
	Gibraltarian	Other British	Moroccan	Spanish	Other EU	Other	Total
Shipbuilding	1	2	-	-	-	-	3
Other Manuf.	44	7	1	20	2	1	75
Elec/Wtr Supply	11	-	-	-	-	-	11
Construction	58	36	1	32	11	1	139
Whsle/Retail Tr.	584	176	9	540	57	85	1,451
Hotels/Restrnts.	79	133	16	417	147	17	809
Trans/Comm.	176	38	-	53	12	2	281
Fin. Intermed.	595	380	2	90	94	14	1,175
Real Est./Bus.Ac.	645	252	15	316	77	22	1,327
Public Admin.	32	10	-	2	1	1	46
Education	96	53	-	23	8	4	184
Health/Social Wk.	105	38	-	272	6	8	429
Other Services	237	560	51	262	340	63	1,513
Total	2,663	1,685	95	2,027	755	218	7,443

Table 8.2 All Employee Jobs in the Private Sector by Industry and Nationality

				Total			
	Gibraltarian	Other British	Moroccan	Spanish	Other EU	Other	Total
Shipbuilding	68	19	9	94	97	10	297
Other Manufacture	90	28	10	92	5	1	226
Electricity and Water Supply	88	13	_	1	-	4	106
Construction	455	395	61	1,554	618	23	3,106
Wholesale and Retail Trade	1,323	409	73	1,246	108	139	3,298
Hotels/Restrnts.	167	288	67	841	331	69	1,763
Transport and Communication	667	165	16	391	35	7	1,281
Financial Intermediation	926	729	5	165	184	40	2,049
Real Estate & Business Activities	1,291	653	44	711	219	59	2,977
Public Administration	58	26	-	3	2	1	90
Education	114	65	_	27	10	6	222
Health and Social Work	140	52	1	365	6	10	574
Other Services	682	1,643	87	566	952	151	4,081
Total	6,069	4,485	373	6,056	2,567	520	20,070

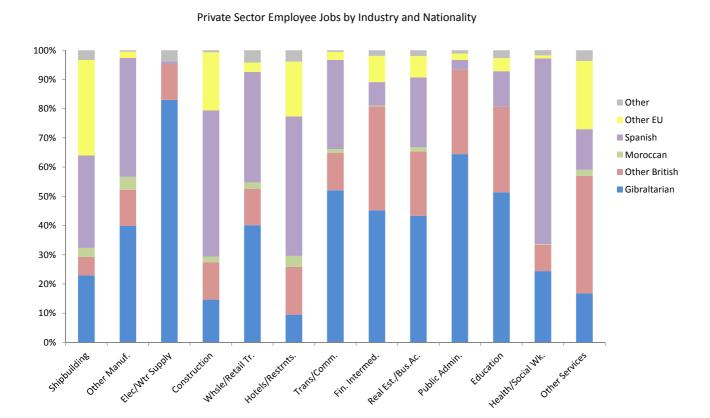


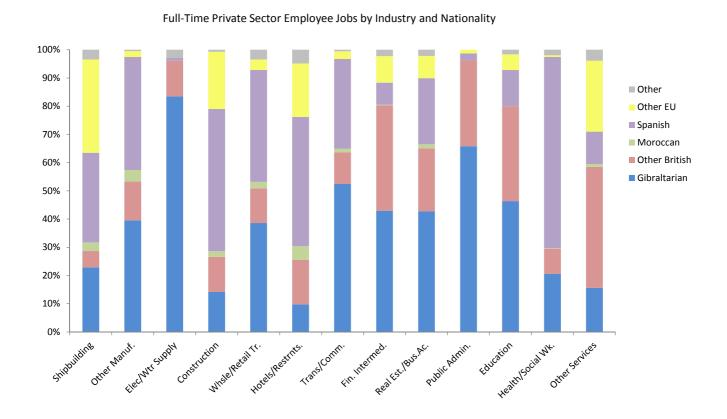
Table 8.3 Full-Time Employee Jobs in the Private Sector by Industry, Sex and Nationality

		Male											
	Gibraltarian	Other British	Moroccan	Spanish	Other EU	Other	Total						
Shipbuilding	66	17	9	93	97	10	292						
Other Manuf.	44	20	8	67	3	-	142						
Elec/Wtr Supply	76	13	-	1	-	3	93						
Construction	382	348	60	1,493	600	20	2,903						
Whsle/Retail Tr.	673	209	53	633	48	47	1,663						
Hotels/Restrnts.	69	114	47	296	129	46	701						
Trans/Comm.	454	99	15	310	20	5	903						
Fin. Intermed.	312	330	3	70	89	26	830						
Real Est./Bus.Ac.	608	378	27	365	136	34	1,548						
Public Admin.	25	15	-	1	1	-	42						
Education	7	10	-	2	2	2	23						
Health/Social Wk.	28	14	1	90	-	2	135						
Other Services	383	1,047	34	256	601	85	2,406						
Total	3,127	2,614	257	3,677	1,726	280	11,681						

		Female									
	Gibraltarian	Other British	Moroccan	Spanish	Other EU	Other	Total				
Shipbuilding	1	-	-	-	-	-	1				
Other Manuf.	34	7	-	12	1	1	55				
Elec/Wtr Supply	10	-	-	-	-	-	10				
Construction	45	27	-	27	10	1	110				
Whsle/Retail Tr.	363	122	7	432	52	45	1,021				
Hotels/Restrnts.	50	77	13	261	101	13	515				
Trans/Comm.	125	24	-	41	10	1	201				
Fin. Intermed.	449	331	-	69	77	14	940				
Real Est./Bus.Ac.	494	197	9	238	68	22	1,028				
Public Admin.	27	9	-	1	-	-	37				
Education	51	32	-	14	5	-	102				
Health/Social Wk.	78	32	-	259	3	8	380				
Other Services	181	503	2	159	305	56	1,206				
Total	1,908	1,361	31	1,513	632	161	5,606				

**Table 8.4** Full-Time Employee Jobs in the Private Sector by Industry and Nationality

				Total			
	Gibraltarian	Other British	Moroccan	Spanish	Other EU	Other	Total
Shipbuilding	67	17	9	93	97	10	293
Other Manufacture	78	27	8	79	4	1	197
Electricity and Water Supply	86	13	-	1	-	3	103
Construction	427	375	60	1,520	610	21	3,013
Wholesale and Retail Trade	1,036	331	60	1,065	100	92	2,684
Hotels/Restrnts.	119	191	60	557	230	59	1,216
Transport and Communication	579	123	15	351	30	6	1,104
Financial Intermediation	761	661	3	139	166	40	1,770
Real Estate & Business Activities	1,102	575	36	603	204	56	2,576
Public Administration	52	24	-	2	1	-	79
Education	58	42	-	16	7	2	125
Health and Social Work	106	46	1	349	3	10	515
Other Services	564	1,550	36	415	906	141	3,612
Total	5,035	3,975	288	5,190	2,358	441	17,287



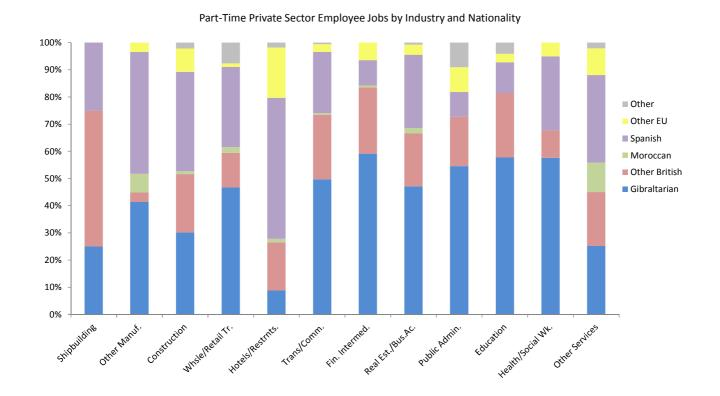
**Table 8.5** Part-Time Employee Jobs in the Private Sector by Industry, Sex and Nationality

		Male										
	Gibraltarian	Other British	Moroccan	Spanish	Other EU	Other	Total					
Shipbuilding	1	-	-	1	-	_	2					
Other Manuf.	2	1	1	5	-	_	9					
Elec/Wtr Supply	1	-	-	-	-	1	2					
Construction	15	11	-	29	7	2	64					
Whsle/Retail Tr.	66	24	11	73	3	7	184					
Hotels/Restrnts.	19	41	4	128	55	6	253					
Trans/Comm.	37	28	1	28	3	-	97					
Fin. Intermed.	19	19	-	5	1	-	44					
Real Est./Bus.Ac.	38	23	2	30	6	3	102					
Public Admin.	1	1	-	-	-	-	2					
Education	11	2	-	2	-	-	15					
Health/Social Wk.	7	-	-	3	-	-	10					
Other Services	62	36	2	48	11	3	162					
Total	279	186	21	352	86	22	946					

				Female			
	Gibraltarian	Other British	Moroccan	Spanish	Other EU	Other	Total
Shipbuilding	-	2	-	-	-	-	2
Other Manuf.	10	-	1	8	1	-	20
Elec/Wtr Supply	1	-	-	-	-	-	1
Construction	13	9	1	5	1	-	29
Whsle/Retail Tr.	221	54	2	108	5	40	430
Hotels/Restrnts.	29	56	3	156	46	4	294
Trans/Comm.	51	14	-	12	2	1	80
Fin. Intermed.	146	49	2	21	17	-	235
Real Est./Bus.Ac.	151	55	6	78	9	-	299
Public Admin.	5	1	-	1	1	1	9
Education	45	21	-	9	3	4	82
Health/Social Wk.	27	6	-	13	3	-	49
Other Services	56	57	49	103	35	7	307
Total	755	324	64	514	123	57	1,837

 Table 8.6
 Part-Time Employee Jobs in the Private Sector by Industry and Nationality

	Total						
	Gibraltarian	Other British	Moroccan	Spanish	Other EU	Other	Total
Shipbuilding	1	2	_	1	_	-	4
Other Manufacture	12	1	2	13	1	-	29
Electricity and Water Supply	2	-	-	-	-	1	3
Construction	28	20	1	34	8	2	93
Wholesale and Retail Trade	287	78	13	181	8	47	614
Hotels/Restrnts.	48	97	7	284	101	10	547
Transport and Communication	88	42	1	40	5	1	177
Financial Intermediation	165	68	2	26	18	-	279
Real Estate & Business Activities	189	78	8	108	15	3	401
Public Administration	6	2	-	1	1	1	11
Education	56	23	_	11	3	4	97
Health and Social Work	34	6	_	16	3	-	59
Other Services	118	93	51	151	46	10	469
Total	1,034	510	85	866	209	79	2,783



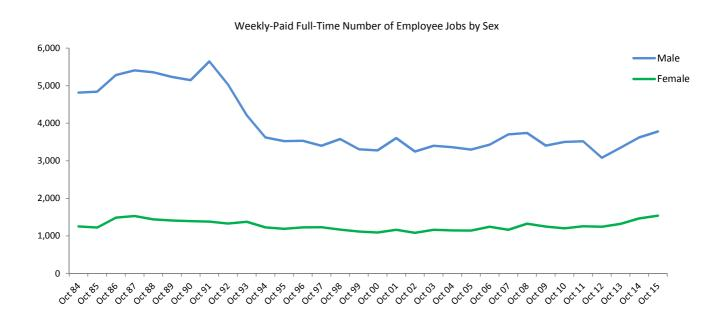
**Table 9.1** Weekly-Paid Full-Time Adult Male Employee Jobs

		Average	Average	Average	Average
Date	Employee Jobs	_	Weekly	Overtime	Overtime
		Weekly Hours	Earnings	Hours	Earnings
Oct-84	4,816	46.9	£125.58	7.8	£26.23
Apr-85	4,768	44.8	£123.10	5.9	£21.50
Oct-85	4,840	45.7	£133.99	6.9	£26.79
Apr-86	4,952	45.5	£134.05	6.8	£25.54
Oct-86	5,283	46.0	£143.49	7.0	£27.87
Apr-87	5,373	46.2	£147.99	7.3	£30.77
Oct-87	5,406	44.6	£151.40	6.1	£27.62
Apr-88 Oct-88	5,173 5,257	45.1 46.8	£153.35 £172.23	6.4 8.5	£27.95
Apr-89	5,357 5,597	48.6	£172.23 £182.61	10.3	£42.68 £43.22
Oct-89		47.7		8.8	£35.85
	5,232		£186.45		
Apr-90	4,950	46.1	£187.39	7.2	£39.62
Oct-90	5,149	46.8	£197.77	6.7	£39.02
Apr-91	5,524	44.7	£198.68	5.9	£35.15
Oct-91	5,645	46.7	£224.54	7.6	£47.04
Apr-92	5,325	44.9	£218.59	6.0	£38.26
Oct-92	5,027	N/A	£236.05	N/A	N/A
Apr-93	4,695	N/A	£219.62	N/A	N/A
Oct-93	4,209	N/A	£220.79	N/A	N/A
Apr-94	3,849	N/A	£217.16	N/A	N/A
Oct-94	3,622	N/A	£235.34	N/A	N/A
Apr-95	3,568	N/A	£233.33	N/A	N/A
Oct-95	3,522	N/A	£230.94	N/A	N/A
Apr-96	3,559	N/A	£232.03	N/A	N/A
Oct-96	3,532	N/A	£249.31	N/A	N/A
Apr-97	3,527	N/A	£229.49	N/A	N/A
Oct-97	3,400	N/A	£233.03	N/A	N/A
Apr-98	3,516	N/A	£239.05	N/A	N/A
Oct-98	3,581	44.9	£248.51	5.5	£39.37
Oct-99	3,307	44.3	£262.75	5.7	£39.38
Oct-00	3,276	44.2	£258.39	5.2	£38.03
Oct-01	3,606	45.0	£284.98	5.5	£40.24
Oct-02	3,247	44.5	£285.22	5.5	£40.01
Oct-03	3,399	43.7	£300.44	4.6	£37.16
Oct-04	3,362	42.8	£292.56	4.3	£39.86
Oct-05	3,297	42.8	£316.41	4.3	£47.85
Oct-06	3,428	43.2	£347.28	4.5	£45.58
Oct-07	3,704	43.1	£341.47	4.9	£52.72
Oct-08	3,741	44.0	£379.16	6.3	£70.47
Oct-09	3,404	43.9	£377.72	5.3	£63.84
Oct-10	3,502	43.3	£381.43	6.5	£71.28
Oct-11	3,521	44.2	£404.07	6.8	£83.30
Oct-12	3,080	43.1	£400.46	4.3	£53.41
Oct-13	3,348	44.5	£419.30	5.9	£73.79
Oct-14	3,620	44.5	£425.99	6.1	£81.23
Oct-14	3,781	44.4	£434.96	6.1	£80.08
OC1-13	5,/61	44.4	£434.30	0.1	L0U.U8

 Table 9.2
 Weekly-Paid Full-Time Adult Female Employee Jobs

Date   Employee Jobs   Average   Weekly Hours   Earnings   Overtime Hours	Overtime Earnings £4.32 £4.24 £5.03 £9.99
Oct-84         1,254         38.4         £75.36         1.5           Apr-85         1,180         39.9         £82.74         1.5           Oct-85         1,222         39.6         £86.24         1.5           Apr-86         1,486         36.9         £84.13         1.7           Oct-86         1,489         36.9         £91.06         1.6           Apr-87         1,453         36.5         £90.68         1.5           Oct-87         1,531         36.1         £95.60         1.3           Apr-88         1,528         36.2         £99.29         1.3           Oct-88         1,441         38.0         £106.66         1.5           Apr-89         1,474         39.4         £117.90         2.2           Oct-89         1,410         40.1         £124.25         2.4           Apr-90         1,420         38.5         £125.56         1.4           Oct-90         1,392         38.8         £132.65         1.3           Apr-91         1,428         38.1         £143.85         1.2           Oct-92         1,330         N/A         £160.71         N/A           Apr-93 <t< td=""><td>£4.32 £4.24 £5.03 £9.99</td></t<>	£4.32 £4.24 £5.03 £9.99
Apr-85         1,180         39.9         £82.74         1.5           Oct-85         1,222         39.6         £86.24         1.5           Apr-86         1,486         36.9         £84.13         1.7           Oct-86         1,489         36.9         £91.06         1.6           Apr-87         1,453         36.5         £90.68         1.5           Oct-87         1,531         36.1         £95.60         1.3           Apr-88         1,528         36.2         £99.29         1.3           Oct-88         1,441         38.0         £106.66         1.5           Apr-89         1,474         39.4         £117.90         2.2           Oct-89         1,410         40.1         £124.25         2.4           Apr-90         1,392         38.8         £132.65         1.3           Apr-91         1,428         38.1         £143.85         1.2           Oct-91         1,380         38.4         £145.65         1.2           Apr-92         1,267         38.7         £154.03         1.3           Oct-91         1,330         N/A         £160.71         N/A           Apr-93         <	£4.24 £5.03 £9.99
Oct-85         1,222         39.6         £86.24         1.5           Apr-86         1,486         36.9         £84.13         1.7           Oct-86         1,489         36.9         £91.06         1.6           Apr-87         1,453         36.5         £90.68         1.5           Oct-87         1,531         36.1         £95.60         1.3           Apr-88         1,528         36.2         £99.29         1.3           Oct-89         1,411         38.0         £106.66         1.5           Apr-89         1,474         39.4         £117.90         2.2           Oct-89         1,410         40.1         £124.25         2.4           Apr-90         1,420         38.5         £125.56         1.4           Oct-90         1,392         38.8         £132.65         1.3           Apr-91         1,428         38.1         £143.85         1.2           Oct-90         1,380         38.4         £145.65         1.2           Apr-91         1,267         38.7         £154.03         1.3           Oct-92         1,330         N/A         £160.71         N/A           Apr-93	£5.03 £9.99
Apr-86         1,486         36.9         £84.13         1.7           Oct-86         1,489         36.9         £91.06         1.6           Apr-87         1,453         36.5         £90.68         1.5           Oct-87         1,531         36.1         £95.60         1.3           Apr-88         1,528         36.2         £99.29         1.3           Oct-88         1,441         38.0         £106.66         1.5           Apr-89         1,474         39.4         £117.90         2.2           Oct-89         1,410         40.1         £124.25         2.4           Apr-90         1,420         38.5         £125.56         1.4           Oct-90         1,392         38.8         £132.65         1.3           Apr-91         1,428         38.1         £143.85         1.2           Oct-91         1,380         38.4         £145.65         1.2           Apr-92         1,267         38.7         £154.03         1.3           Oct-92         1,330         N/A         £160.71         N/A           Apr-93         1,291         N/A         £162.85         N/A           Oct-93	£9.99
Oct-86         1,489         36.9         £91.06         1.6           Apr-87         1,453         36.5         £90.68         1.5           Oct-87         1,531         36.1         £95.60         1.3           Apr-88         1,528         36.2         £99.29         1.3           Oct-88         1,441         38.0         £106.66         1.5           Apr-89         1,474         39.4         £117.90         2.2           Oct-89         1,410         40.1         £124.25         2.4           Apr-90         1,420         38.5         £125.56         1.4           Oct-90         1,392         38.8         £132.65         1.3           Apr-91         1,428         38.1         £143.85         1.2           Oct-91         1,380         38.4         £145.65         1.2           Apr-92         1,267         38.7         £154.03         1.3           Oct-92         1,330         N/A         £160.71         N/A           Apr-93         1,291         N/A         £162.85         N/A           Oct-93         1,375         N/A         £156.13         N/A           Apr-94	
Apr-87         1,453         36.5         £90.68         1.5           Oct-87         1,531         36.1         £95.60         1.3           Apr-88         1,528         36.2         £99.29         1.3           Oct-88         1,441         38.0         £106.66         1.5           Apr-89         1,474         39.4         £117.90         2.2           Oct-89         1,410         40.1         £124.25         2.4           Apr-90         1,420         38.5         £125.56         1.4           Oct-90         1,392         38.8         £132.65         1.3           Apr-91         1,428         38.1         £143.85         1.2           Oct-91         1,380         38.4         £145.65         1.2           Apr-92         1,267         38.7         £154.03         1.3           Oct-91         1,380         38.4         £160.71         N/A           Apr-92         1,267         38.7         £154.03         1.3           Oct-92         1,330         N/A         £162.85         N/A           Apr-93         1,291         N/A         £162.85         N/A           Apr-94	
Oct-87         1,531         36.1         £95.60         1.3           Apr-88         1,528         36.2         £99.29         1.3           Oct-88         1,441         38.0         £106.66         1.5           Apr-89         1,474         39.4         £117.90         2.2           Oct-89         1,410         40.1         £124.25         2.4           Apr-90         1,420         38.5         £125.56         1.4           Oct-90         1,392         38.8         £132.65         1.3           Apr-91         1,428         38.1         £143.85         1.2           Oct-91         1,380         38.4         £145.65         1.2           Apr-92         1,267         38.7         £154.03         1.3           Oct-91         1,330         N/A         £160.71         N/A           Apr-92         1,267         38.7         £154.03         1.3           Oct-92         1,330         N/A         £160.71         N/A           Apr-93         1,291         N/A         £162.85         N/A           Oct-93         1,375         N/A         £156.13         N/A           Apr-94	£5.29
Apr-88         1,528         36.2         £99.29         1.3           Oct-88         1,441         38.0         £106.66         1.5           Apr-89         1,474         39.4         £117.90         2.2           Oct-89         1,410         40.1         £124.25         2.4           Apr-90         1,420         38.5         £125.56         1.4           Oct-90         1,392         38.8         £132.65         1.3           Apr-91         1,428         38.1         £143.85         1.2           Oct-91         1,380         38.4         £145.65         1.2           Apr-92         1,267         38.7         £154.03         1.3           Oct-92         1,330         N/A         £160.71         N/A           Apr-93         1,291         N/A         £162.85         N/A           Oct-93         1,375         N/A         £156.13         N/A           Apr-94         1,297         N/A         £156.13         N/A           Apr-95         1,176         N/A         £162.85         N/A           Apr-95         1,178         N/A         £166.49         N/A           Apr-96	£5.23
Oct-88       1,441       38.0       £106.66       1.5         Apr-89       1,474       39.4       £117.90       2.2         Oct-89       1,410       40.1       £124.25       2.4         Apr-90       1,420       38.5       £125.56       1.4         Oct-90       1,392       38.8       £132.65       1.3         Apr-91       1,428       38.1       £143.85       1.2         Oct-91       1,380       38.4       £145.65       1.2         Apr-92       1,267       38.7       £154.03       1.3         Oct-92       1,330       N/A       £160.71       N/A         Apr-93       1,291       N/A       £162.85       N/A         Oct-93       1,375       N/A       £156.13       N/A         Apr-94       1,297       N/A       £154.41       N/A         Oct-94       1,225       N/A       £162.85       N/A         Apr-95       1,176       N/A       £163.07       N/A         Oct-95       1,188       N/A       £164.45       N/A         Apr-96       1,173       N/A       £166.49       N/A         Oct-97       1,232	£5.27 £5.29
Apr-89       1,474       39.4       £117.90       2.2         Oct-89       1,410       40.1       £124.25       2.4         Apr-90       1,420       38.5       £125.56       1.4         Oct-90       1,392       38.8       £132.65       1.3         Apr-91       1,428       38.1       £143.85       1.2         Oct-91       1,380       38.4       £145.65       1.2         Apr-92       1,267       38.7       £154.03       1.3         Oct-92       1,330       N/A       £160.71       N/A         Apr-93       1,291       N/A       £156.13       N/A         Oct-93       1,375       N/A       £156.13       N/A         Apr-94       1,297       N/A       £156.13       N/A         Apr-95       1,176       N/A       £162.85       N/A         Apr-95       1,176       N/A       £163.07       N/A         Apr-96       1,173       N/A       £164.45       N/A         Apr-96       1,173       N/A       £166.49       N/A         Apr-97       1,179       N/A       £175.31       N/A         Apr-98       1,236       <	£6.20
Oct-89         1,410         40.1         £124.25         2.4           Apr-90         1,420         38.5         £125.56         1.4           Oct-90         1,392         38.8         £132.65         1.3           Apr-91         1,428         38.1         £143.85         1.2           Oct-91         1,380         38.4         £145.65         1.2           Apr-92         1,267         38.7         £154.03         1.3           Oct-92         1,330         N/A         £160.71         N/A           Apr-93         1,291         N/A         £162.85         N/A           Oct-93         1,375         N/A         £156.13         N/A           Apr-94         1,297         N/A         £154.41         N/A           Oct-94         1,227         N/A         £162.85         N/A           Apr-95         1,176         N/A         £163.07         N/A           Oct-95         1,188         N/A         £164.45         N/A           Apr-96         1,173         N/A         £166.49         N/A           Oct-96         1,227         N/A         £175.31         N/A           Apr-97 <t< td=""><td>£7.24</td></t<>	£7.24
Apr-90       1,420       38.5       £125.56       1.4         Oct-90       1,392       38.8       £132.65       1.3         Apr-91       1,428       38.1       £143.85       1.2         Oct-91       1,380       38.4       £145.65       1.2         Apr-92       1,267       38.7       £154.03       1.3         Oct-92       1,330       N/A       £160.71       N/A         Apr-93       1,291       N/A       £162.85       N/A         Oct-93       1,375       N/A       £156.13       N/A         Apr-94       1,297       N/A       £154.41       N/A         Oct-94       1,225       N/A       £162.85       N/A         Apr-95       1,176       N/A       £163.07       N/A         Oct-95       1,188       N/A       £164.45       N/A         Apr-96       1,173       N/A       £166.49       N/A         Oct-96       1,227       N/A       £175.31       N/A         Apr-97       1,179       N/A       £175.31       N/A         Oct-97       1,232       N/A       £165.26       N/A         Apr-98       1,236 <td< td=""><td>£7.50</td></td<>	£7.50
Oct-90         1,392         38.8         £132.65         1.3           Apr-91         1,428         38.1         £143.85         1.2           Oct-91         1,380         38.4         £145.65         1.2           Apr-92         1,267         38.7         £154.03         1.3           Oct-92         1,330         N/A         £160.71         N/A           Apr-93         1,291         N/A         £162.85         N/A           Oct-93         1,375         N/A         £156.13         N/A           Apr-94         1,297         N/A         £154.41         N/A           Oct-94         1,227         N/A         £162.85         N/A           Apr-95         1,176         N/A         £163.07         N/A           Apr-95         1,188         N/A         £164.45         N/A           Apr-96         1,173         N/A         £166.49         N/A           Apr-97         1,179         N/A         £175.31         N/A           Apr-97         1,179         N/A         £175.31         N/A           Oct-97         1,232         N/A         £165.26         N/A           Apr-98	£6.45
Apr-91       1,428       38.1       £143.85       1.2         Oct-91       1,380       38.4       £145.65       1.2         Apr-92       1,267       38.7       £154.03       1.3         Oct-92       1,330       N/A       £160.71       N/A         Apr-93       1,291       N/A       £156.13       N/A         Oct-93       1,375       N/A       £156.13       N/A         Apr-94       1,297       N/A       £154.41       N/A         Oct-94       1,225       N/A       £162.85       N/A         Apr-95       1,176       N/A       £163.07       N/A         Oct-95       1,188       N/A       £164.45       N/A         Apr-96       1,173       N/A       £166.49       N/A         Oct-96       1,227       N/A       £172.15       N/A         Apr-97       1,179       N/A       £175.31       N/A         Oct-97       1,232       N/A       £165.26       N/A         Apr-98       1,236       N/A       £174.71       N/A         Oct-99       1,118       39.9       £198.40       2.9         Oct-00       1,091	£6.48
Oct-91       1,380       38.4       £145.65       1.2         Apr-92       1,267       38.7       £154.03       1.3         Oct-92       1,330       N/A       £160.71       N/A         Apr-93       1,291       N/A       £162.85       N/A         Oct-93       1,375       N/A       £156.13       N/A         Apr-94       1,297       N/A       £154.41       N/A         Oct-94       1,225       N/A       £162.85       N/A         Apr-95       1,176       N/A       £163.07       N/A         Oct-95       1,188       N/A       £164.45       N/A         Apr-96       1,173       N/A       £166.49       N/A         Oct-96       1,227       N/A       £172.15       N/A         Apr-97       1,179       N/A       £175.31       N/A         Oct-97       1,232       N/A       £165.26       N/A         Apr-98       1,236       N/A       £174.71       N/A         Oct-99       1,118       39.9       £198.40       2.9         Oct-00       1,091       39.2       £200.45       2.6	£5.74
Apr-92       1,267       38.7       £154.03       1.3         Oct-92       1,330       N/A       £160.71       N/A         Apr-93       1,291       N/A       £162.85       N/A         Oct-93       1,375       N/A       £156.13       N/A         Apr-94       1,297       N/A       £154.41       N/A         Oct-94       1,225       N/A       £162.85       N/A         Apr-95       1,176       N/A       £163.07       N/A         Oct-95       1,188       N/A       £164.45       N/A         Apr-96       1,173       N/A       £166.49       N/A         Oct-96       1,227       N/A       £172.15       N/A         Apr-97       1,179       N/A       £175.31       N/A         Oct-97       1,232       N/A       £165.26       N/A         Apr-98       1,236       N/A       £174.71       N/A         Oct-99       1,118       39.9       £198.40       2.9         Oct-00       1,091       39.2       £200.45       2.6	£6.01
Oct-92       1,330       N/A       £160.71       N/A         Apr-93       1,291       N/A       £162.85       N/A         Oct-93       1,375       N/A       £156.13       N/A         Apr-94       1,297       N/A       £154.41       N/A         Oct-94       1,225       N/A       £162.85       N/A         Apr-95       1,176       N/A       £163.07       N/A         Oct-95       1,188       N/A       £164.45       N/A         Apr-96       1,173       N/A       £166.49       N/A         Oct-96       1,227       N/A       £172.15       N/A         Apr-97       1,179       N/A       £175.31       N/A         Oct-97       1,232       N/A       £165.26       N/A         Apr-98       1,236       N/A       £174.71       N/A         Oct-98       1,169       39.7       £185.74       2.6         Oct-99       1,118       39.9       £198.40       2.9         Oct-00       1,091       39.2       £200.45       2.6	£7.17
Apr-93       1,291       N/A       £162.85       N/A         Oct-93       1,375       N/A       £156.13       N/A         Apr-94       1,297       N/A       £154.41       N/A         Oct-94       1,225       N/A       £162.85       N/A         Apr-95       1,176       N/A       £163.07       N/A         Oct-95       1,188       N/A       £164.45       N/A         Apr-96       1,173       N/A       £166.49       N/A         Oct-96       1,227       N/A       £172.15       N/A         Apr-97       1,179       N/A       £175.31       N/A         Oct-97       1,232       N/A       £165.26       N/A         Apr-98       1,236       N/A       £174.71       N/A         Oct-98       1,169       39.7       £185.74       2.6         Oct-99       1,118       39.9       £198.40       2.9         Oct-00       1,091       39.2       £200.45       2.6	
Oct-93       1,375       N/A       £156.13       N/A         Apr-94       1,297       N/A       £154.41       N/A         Oct-94       1,225       N/A       £162.85       N/A         Apr-95       1,176       N/A       £163.07       N/A         Oct-95       1,188       N/A       £164.45       N/A         Apr-96       1,173       N/A       £166.49       N/A         Oct-96       1,227       N/A       £172.15       N/A         Apr-97       1,179       N/A       £175.31       N/A         Oct-97       1,232       N/A       £165.26       N/A         Apr-98       1,236       N/A       £174.71       N/A         Oct-98       1,169       39.7       £185.74       2.6         Oct-99       1,118       39.9       £198.40       2.9         Oct-00       1,091       39.2       £200.45       2.6	N/A
Apr-94       1,297       N/A       £154.41       N/A         Oct-94       1,225       N/A       £162.85       N/A         Apr-95       1,176       N/A       £163.07       N/A         Oct-95       1,188       N/A       £164.45       N/A         Apr-96       1,173       N/A       £166.49       N/A         Oct-96       1,227       N/A       £172.15       N/A         Apr-97       1,179       N/A       £175.31       N/A         Oct-97       1,232       N/A       £165.26       N/A         Apr-98       1,236       N/A       £174.71       N/A         Oct-98       1,169       39.7       £185.74       2.6         Oct-99       1,118       39.9       £198.40       2.9         Oct-00       1,091       39.2       £200.45       2.6	N/A
Oct-94       1,225       N/A       £162.85       N/A         Apr-95       1,176       N/A       £163.07       N/A         Oct-95       1,188       N/A       £164.45       N/A         Apr-96       1,173       N/A       £166.49       N/A         Oct-96       1,227       N/A       £172.15       N/A         Apr-97       1,179       N/A       £175.31       N/A         Oct-97       1,232       N/A       £165.26       N/A         Apr-98       1,236       N/A       £174.71       N/A         Oct-98       1,169       39.7       £185.74       2.6         Oct-99       1,118       39.9       £198.40       2.9         Oct-00       1,091       39.2       £200.45       2.6	N/A
Apr-95       1,176       N/A       £163.07       N/A         Oct-95       1,188       N/A       £164.45       N/A         Apr-96       1,173       N/A       £166.49       N/A         Oct-96       1,227       N/A       £172.15       N/A         Apr-97       1,179       N/A       £175.31       N/A         Oct-97       1,232       N/A       £165.26       N/A         Apr-98       1,236       N/A       £174.71       N/A         Oct-98       1,169       39.7       £185.74       2.6         Oct-99       1,118       39.9       £198.40       2.9         Oct-00       1,091       39.2       £200.45       2.6	N/A
Oct-95       1,188       N/A       £164.45       N/A         Apr-96       1,173       N/A       £166.49       N/A         Oct-96       1,227       N/A       £172.15       N/A         Apr-97       1,179       N/A       £175.31       N/A         Oct-97       1,232       N/A       £165.26       N/A         Apr-98       1,236       N/A       £174.71       N/A         Oct-98       1,169       39.7       £185.74       2.6         Oct-99       1,118       39.9       £198.40       2.9         Oct-00       1,091       39.2       £200.45       2.6	N/A
Apr-96       1,173       N/A       £166.49       N/A         Oct-96       1,227       N/A       £172.15       N/A         Apr-97       1,179       N/A       £175.31       N/A         Oct-97       1,232       N/A       £165.26       N/A         Apr-98       1,236       N/A       £174.71       N/A         Oct-98       1,169       39.7       £185.74       2.6         Oct-99       1,118       39.9       £198.40       2.9         Oct-00       1,091       39.2       £200.45       2.6	N/A
Oct-96       1,227       N/A       £172.15       N/A         Apr-97       1,179       N/A       £175.31       N/A         Oct-97       1,232       N/A       £165.26       N/A         Apr-98       1,236       N/A       £174.71       N/A         Oct-98       1,169       39.7       £185.74       2.6         Oct-99       1,118       39.9       £198.40       2.9         Oct-00       1,091       39.2       £200.45       2.6	N/A
Apr-97       1,179       N/A       £175.31       N/A         Oct-97       1,232       N/A       £165.26       N/A         Apr-98       1,236       N/A       £174.71       N/A         Oct-98       1,169       39.7       £185.74       2.6         Oct-99       1,118       39.9       £198.40       2.9         Oct-00       1,091       39.2       £200.45       2.6	N/A
Oct-97       1,232       N/A       £165.26       N/A         Apr-98       1,236       N/A       £174.71       N/A         Oct-98       1,169       39.7       £185.74       2.6         Oct-99       1,118       39.9       £198.40       2.9         Oct-00       1,091       39.2       £200.45       2.6	N/A
Apr-981,236N/A£174.71N/AOct-981,16939.7£185.742.6Oct-991,11839.9£198.402.9Oct-001,09139.2£200.452.6	N/A
Oct-98       1,169       39.7       £185.74       2.6         Oct-99       1,118       39.9       £198.40       2.9         Oct-00       1,091       39.2       £200.45       2.6	N/A
Oct-99     1,118     39.9     £198.40     2.9       Oct-00     1,091     39.2     £200.45     2.6	N/A
Oct-00 1,091 39.2 £200.45 2.6	£13.86
	£15.15
Oct-01 1.162 39.6 f199.37 2.5	£14.57
	£14.21
Oct-02 1,081 39.2 £196.95 2.8	£16.24
Oct-03 1,164 39.2 £203.86 2.3	£12.66
Oct-04 1,144 38.5 £210.50 1.8	£13.11
Oct-05 1,143 38.1 £216.39 1.5	£11.89
Oct-06 1,244 38.4 £234.16 2.0	£15.02
Oct-07 1,165 37.2 £230.05 1.9	£15.99
Oct-08 1,323 37.3 £233.14 2.2	£18.26
Oct-09 1,248 38.1 £252.86 1.9	£16.24
Oct-10 1,202 37.4 £258.23 2.0	£15.61
Oct-10 1,202 57.4 £238.25 2.0 Oct-11 1,256 37.5 £261.07 1.9	£15.51
Oct-12 1,242 38.1 £277.39 1.5	£14.55
Oct-13 1,319 38.7 £286.49 2.0	£18.71
Oct-14 1,464 37.9 £285.44 1.6	£14.97
Oct-15 1,536 38.6 £294.95 2.5	£23.91

## **Table 9.3** Weekly-Paid Full-Time Employee Jobs by Sex, October 1984 - October 2015





**Table 9.4** Weekly-Paid Part-Time Adult Male Employee Jobs

		Average	Average	Average	Average
Date	Employee Jobs	Weekly Hours	Weekly	Overtime	Overtime
		Weekly Hours	Earnings	Hours	Earnings
Oct-84	108	15.9	£33.01	-	-
Apr-85	157	17.9	£39.16	-	-
Oct-85	183	17.7	£38.69	-	-
Apr-86	167	18.5	£46.63	-	-
Oct-86	185	17.6	£47.29	-	-
Apr-87	190	16.9	£45.51	-	-
Oct-87	155	17.9	£54.33	-	-
Apr-88	147	18.7	£54.15	-	-
Oct-88	120	19.4	£57.06	-	-
Apr-89	129	16.5	£52.13	-	-
Oct-89	123	16.8	£53.69	-	-
Apr-90	105	16.3	£52.91	-	-
Oct-90	120	18.6	£59.38	-	-
Apr-91	144	18.8	£70.50	-	-
Oct-91	125	19.7	£73.15	_	-
Apr-92	141	16.8	£63.02	-	-
Oct-92	169	N/A	£75.73	_	_
Apr-93	197	N/A	£86.83	_	_
Oct-93	179	N/A	£106.43	_	
				-	-
Apr-94	148	N/A	£94.53	-	-
Oct-94	166	N/A	£106.67	-	-
Apr-95	172	N/A	£101.78	-	-
Oct-95	164	N/A	£96.36	-	-
Apr-96	163	N/A	£105.04	-	-
Oct-96	136	N/A	£111.67	-	-
Apr-97	141	N/A	£104.37	-	-
Oct-97	118	N/A	£100.05	-	-
Apr-98	122	N/A	£106.35	-	-
Oct-98	190	17.2	£80.50	-	-
Oct-99	204	18.4	£93.95	_	_
Oct-00	230	18.3	£102.01	_	_
Oct-01	205	17.2	£89.86	_	_
Oct-01	223	17.6	£93.77		
	233		£98.37	-	-
Oct-03		17.2		-	-
Oct-04	260	17.3	£98.11	-	-
Oct-05	240	15.9	£97.12	-	-
Oct-06	276	17.7	£118.32	-	-
Oct-07	212	20.6	£123.60	-	-
Oct-08	183	16.7	£106.62	-	-
Oct-09	321	17.7	£125.88	-	-
Oct-10	348	17.9	£127.01	-	-
Oct-11	383	17.7	£124.30	-	-
Oct-12	368	20.0	£160.24	-	-
Oct-13	428	17.9	£142.70	-	-
Oct-14	430	18.2	£142.16	-	_
Oct-15	481	18.6	£164.99	_	_
000-13	401	10.0	L104.33	-	-

 Table 9.5
 Weekly-Paid Part-Time Adult Female Employee Jobs

Date	Employee Jobs	Average Weekly Hours	Average Weekly Earnings	Average Overtime Hours	Average Overtime Earnings
Oct-84	615	21.5	£44.18	_	_
Apr-85	719	20.4	£44.06	-	-
Oct-85	735	21.1	£45.43	-	-
Apr-86	530	21.6	£51.67	-	-
Oct-86	568	21.2	£50.83	-	-
Apr-87	590	20.6	£49.47	-	-
Oct-87	608	20.4	£53.33	-	-
Apr-88	625	20.7	£53.84	-	-
Oct-88	830	20.1	£55.92	-	-
Apr-89	834	20.2	£59.98	-	-
Oct-89	934	19.7	£59.83	-	-
Apr-90	876	20.0	£64.52	-	-
Oct-90	946	20.8	£70.92	-	-
Apr-91	916	19.0	£67.74	-	-
Oct-91	932	19.2	£70.94	-	-
Apr-92	887	20.2	£76.57	-	-
Oct-92	866	N/A	£84.25	-	-
Apr-93	867	N/A	£88.27	-	-
Oct-93	809	N/A	£88.58	-	-
Apr-94	802	N/A	£86.40	-	-
Oct-94	902	N/A	£99.75	_	-
Apr-95	859	N/A	£99.49	_	-
Oct-95	793	N/A	£99.81	_	_
Apr-96	814	N/A	£107.32	_	_
Oct-96	685	N/A	£98.31	_	_
Apr-97	715	N/A	£96.20	_	_
Oct-97	574	N/A	£91.67		
	586			-	-
Apr-98		N/A	£94.19	-	-
Oct-98	683	18.2	£85.25	-	-
Oct-99	760	18.6	£88.36	-	-
Oct-00	748	17.5	£85.22	-	-
Oct-01	822	17.5	£86.51	-	-
Oct-02	779	17.9	£86.67	-	-
Oct-03	807	17.4	£94.12	-	-
Oct-04	763	17.4	£96.40	-	-
Oct-05	801	17.4	£103.42	-	-
Oct-06	862	17.7	£105.15	-	-
Oct-07	880	19.1	£116.16	-	-
Oct-08	824	17.7	£110.12	-	-
Oct-09	931	17.6	£119.20	-	-
Oct-10	1,001	18.2	£130.68	-	-
Oct-11	1,046	17.8	£131.32	_	-
Oct-12	1,056	18.5	£138.80	_	_
Oct-13	1,092	18.9	£148.11	_	_
Oct-13	1,025	18.4	£151.33	_	_
Oct-14	1,023	18.8		-	-
000-13	1,049	10.0	£153.87	-	-

# Table 9.6 Weekly-Paid Full-Time Employee Jobs by Sex, October 1984 - October 2015

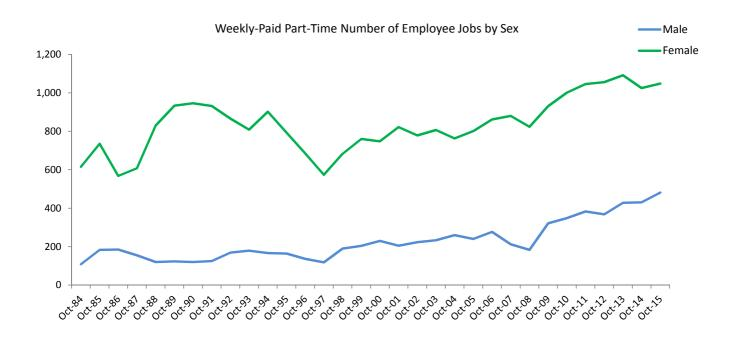




 Table 9.7
 Weekly-Paid Full-Time Average Hourly Earnings Index by Sex

Data	Average Hourly Earnings Index		Index of Retail Prices
Date	Adult Male Jobs	Adult Female Jobs	
Oct-84	100.0	100.0	100.0
Apr-85	102.6	105.7	102.7
Oct-85	109.5	111.0	104.0
Apr-86	110.0	116.2	106.2
Oct-86	116.5	125.7	107.9
Apr-87	119.6	126.6	111.3
Oct-87	126.8	134.9	113.5
Apr-88	127.0	139.8	114.7
Oct-88	137.4	143.0	117.5
Apr-89	140.3	152.5	119.9
Oct-89	146.0	157.9	122.8
Apr-90	151.8	166.2	127.1
Oct-90	157.8	174.2	130.8
Apr-91	166.0	192.4	136.3
Oct-91	179.6	193.3	141.3
Apr-92	181.8	202.8	146.3
Oct-92	NA	NA	149.5
Apr-93	NA	NA	154.7
Oct-93	NA	NA	155.4
Apr-94	NA	NA	155.0
Oct-94	NA	NA	157.0
Apr-95	NA	NA	158.4
Oct-95			159.6
	NA	NA	
Apr-96	NA	NA	162.3
Oct-96	NA	NA	162.5
Apr-97	NA	NA	164.3
Oct-97	NA	NA	165.3
Apr-98	NA	NA	165.6
Oct-98	206.7	238.4	167.6
Oct-99	221.5	253.4	167.9
Oct-00	218.3	260.6	170.2
Oct-01	236.5	256.5	174.0
Oct-02	239.4	256.0	174.7
Oct-03	256.8	265.0	180.0
Oct-04	255.3	278.6	184.1
Oct-05	276.1	289.4	190.0
Oct-06	300.2	310.7	194.4
Oct-07	295.9	315.1	199.8
Oct-08	321.8	318.5	208.8
Oct-09	321.3	338.2	214.7
Oct-10	329.0	351.8	220.8
Oct-11	341.4	354.7	229.3
Oct-12	347.0	371.0	234.1
Oct-13	351.9	377.2	238.5
Oct-14	357.5	383.8	241.8
Oct-15	365.7	389.8	241.8

**Table 10.1** Weekly-Paid Full-Time Juvenile Male Employee Jobs

Date	Employee Jobs	Average Weekly	-	_	Average Overtime
	Employee 3003	Hours	Earnings	Overtime Hours	Earnings
Oct-84	108	41.6	£63.34	2.5	£5.31
Apr-85	70	40.9	£61.60	1.5	£3.35
Oct-85	106	40.0	£66.19	1.4	£3.21
Apr-86	121	40.7	£75.25	2.6	£7.89
Oct-86	159	39.9	£76.60	1.4	£4.77
Apr-87	75 457	40.1	£75.07	1.7	£4.64
Oct-87	157	37.7	£88.21	1.3	£5.46
Apr-88 Oct-88	115 68	38.6 39.6	£77.23 £80.14	0.5 1.5	£1.90 £4.06
Apr-89	50	40.4	£87.03	1.5	£4.89
Oct-89	54	39.1	£85.31	0.3	£0.85
	46	38.5	£83.68	0.6	£1.97
Apr-90					
Oct-90	47	39.2	£87.70	0.7	£2.65
Apr-91	41	40.1	£104.07	1.1	£4.34
Oct-91	43	39.0	£112.35	1.4	£6.12
Apr-92	38	39.3	£101.54	0.1	£2.27
Oct-92	33	N/A	£117.78	N/A	N/A
Apr-93	38	N/A	£119.80	N/A	N/A
Oct-93	20	N/A	£102.39	N/A	N/A
Apr-94	18	N/A	£112.05	N/A	N/A
Oct-94	15	N/A	£109.20	N/A	N/A
Apr-95	15	N/A	£126.17	N/A	N/A
Oct-95	10	N/A	£140.48	N/A	N/A
Apr-96	8	N/A	£151.82	N/A	N/A
Oct-96	11	N/A	£111.69	N/A	N/A
Apr-97	13	N/A	£143.47	N/A	N/A
Oct-97	7	N/A	£129.89	N/A	, N/A
Apr-98	17	N/A	£135.05	N/A	, N/A
Oct-98	16	38.8	£164.65	3.2	£19.70
Oct-99	32	37.1	£169.11	1.6	£7.25
Oct-00	35	39.5	£186.45	0.8	£6.45
Oct-01	24	39.6	£183.93	1.0	£6.74
Oct-02	9	38.3	£168.99	0.2	£1.25
Oct-03	37	40.2		0.2	
			£194.60	0.2	£1.80
Oct-04	18	36.8	£191.48	-	-
Oct-05	10	39.3	£206.96	2.8	£16.87
Oct-06	13	41.2	£225.12	2.7	£18.39
Oct-07	23	34.4	£199.55	2.4	£18.96
Oct-08	31	38.5	£216.08	1.8	£16.71
Oct-09	17	39.1	£191.45	1.8	£20.80
Oct-10	6	36.6	£154.83	-	-
Oct-11	4	37.6	£227.38	-	-
Oct-12	5	37.6	£307.64	-	-
Oct-13	7	40.8	£310.09	5.1	£36.35
Oct-14	11	38.4	£345.13	1.5	£12.40
Oct-15	22	38.9	£311.15	1.6	£11.98

**Table 10.2** Weekly-Paid Full-Time Juvenile Female Employee Jobs

Date	Avei Employee Jobs	•	verage Weekly	_	Average Overtime
		Hours	Earnings	Overtime Hours	Earnings
Oct-84	41	39.6	£50.74	0.3	£0.35
Apr-85	59	38.3	£53.02	0.4	£0.49
Oct-85	54	39.1	£58.71	0.7	£1.47
Apr-86	56	38.7	£60.33	0.9	£2.14
Oct-86	52	37.3	£60.04	0.6	£0.98
Apr-87 Oct-87	60 58	39.9 37.3	£60.15	0.3 0.5	£0.57 £1.16
Apr-88	56 57	37.3 38.7	£65.50 £70.35	0.6	£2.57
Oct-88	43	38.6	£68.24	0.0	12.57
Apr-89	44	38.5	£84.53	1.0	£3.71
Oct-89	36	38.1	£82.28	0.4	£1.26
Apr-90	39	38.3	£89.00	0.6	£2.04
Oct-90	47	39.0	£91.13	1.0	£3.58
Apr-91	25	37.0	£91.33	0.4	£1.76
Oct-91	25	37.4	£100.03	0.4	£1.29
	20	39.0	£106.28	0.3	£1.17
Apr-92					
Oct-92	21	N/A	£101.11	N/A	N/A
Apr-93	25	N/A	£114.33	N/A	N/A
Oct-93	20	N/A	£123.08	N/A	N/A
Apr-94	14	N/A	£114.08	N/A	N/A
Oct-94	13	N/A	£101.59	N/A	N/A
Apr-95	17	N/A	£134.06	N/A	N/A
Oct-95	12	N/A	£127.52	N/A	N/A
Apr-96	16	N/A	£120.21	N/A	N/A
Oct-96	11	N/A	£122.32	N/A	N/A
Apr-97	17	N/A	£123.14	N/A	N/A
Oct-97	4	N/A	£149.75	N/A	N/A
Apr-98	6	N/A	£123.52	N/A	N/A
Oct-98	17	37.9	£131.68	0.3	£1.58
Oct-99	16	35.7	£170.26	-	-
Oct-00	9	35.3	£153.40	1.4	£6.27
Oct-01	7	35.9	£136.76	-	-
Oct-02	8	45.2	£199.98	6.9	£37.24
Oct-03	11	38.4	£163.22	-	-
Oct-04	6	36.4	£141.24	-	_
Oct-05	7	36.7	£166.60	_	_
Oct-06	9	41.4	£186.37	3.8	£21.04
Oct-07	1	*	*	*	*
Oct-08	9	33.8	£209.87	1.9	£13.04
Oct 10	4	41.1	£204.44	2.8	£20.25
Oct-10	7	35.7	£187.42	1.0	£6.08
Oct-11	2	39.5	£217.08	-	-
Oct-12	- -	-	-	-	-
Oct-13	4	39.6	£268.48	-	-
Oct-14	9	37.7	£241.80	-	-
Oct-15	12	38.8	£268.77	4.4	£32.82

## Table 11.1 Monthly-Paid Full-Time Adult Male Employee Jobs

e	Employee Jobs	Average Monthly Earnings
-84	2,844	£786.43
-85	2,811	£796.39
-85	2,948	£826.32
-86	2,900	£849.71
-86	3,018	£870.67
-87	3,116	£943.54
-87	3,121	£980.76
-88	3,242	£1,036.49
-88	3,457	£1,108.04
-89	3,517	£1,157.21
-89	3,511	£1,182.64
-90	3,624	£1,252.01
-90	3,640	£1,295.47
-91	3,779	£1,387.36
-91	3,953	£1,408.44
-92	3,966	£1,464.86
-92	4,303	£1,430.98
-93	4,151	£1,458.76
-93 -93	3,905	£1,445.94
	3,790 3,790	£1,445.94 £1,466.76
-94 -94		
	3,885	£1,477.47
-95 or	3,919	£1,488.17
-95 -06	4,017	£1,609.66
-96	4,129	£1,515.47
-96	4,241	£1,537.92
-97	4,297	£1,574.75
-97	4,283	£1,538.35
-98	4,211	£1,599.48
-98	3,695	£1,828.50
-99	3,766	£1,856.56
-00	3,935	£1,892.56
-01	3,991	£2,027.50
-02	4,548	£2,060.40
-03	4,829	£2,167.52
-04	5,278	£2,211.53
-05	5,777	£2,393.16
-06	6,528	£2,444.31
-07	7,023	£2,652.17
-08	7,426	£2,636.52
-09	7,378	£2,757.66
-10	7,624	£2,857.34
-11	8,973	£2,911.71
-12	8,324	£3,079.59
-13	8,880	£3,197.81
-14	9,737	£3,174.27
-15	10,730	£3,068.28

## Table 11.2 Monthly-Paid Full-Time Adult Female Employee Jobs

r	Employee Jobs	Average Monthly Earnings
34	1,180	£501.60
35	1,258	£523.53
35	1,288	£536.57
36	1,370	£565.05
36	1,452	£570.03
37	1,642	£638.58
37	1,674	£651.08
38	1,730	£702.34
38	1,970	£731.21
39	1,971	£750.24
39	2,064	£776.57
90	2,116	£818.98
90	2,161	£864.18
91	2,212	£890.23
91	2,173	£968.81
92	2,208	£984.70
92	2,197	£1,003.45
93	2,187	£1,029.18
93	2,252	£1,020.64
94	2,232	£1,037.85
94 94	2,232	
		£1,074.46
95	2,263	£1,069.28
95	2,250	£1,094.07
96	2,260	£1,105.37
96	2,295	£1,126.61
97	2,301	£1,172.81
97	2,349	£1,171.38
98	2,371	£1,216.81
98	2,329	£1,267.23
99	2,548	£1,321.52
00	2,908	£1,361.63
)1	2,954	£1,427.46
)2	3,109	£1,457.66
)3	3,460	£1,529.43
)4	3,672	£1,586.88
)5	3,967	£1,655.60
06	4,280	£1,717.76
07	4,676	£1,830.25
08	4,813	£1,922.60
)9	4,924	£2,014.73
10	4,974	£2,054.24
11	5,265	£2,200.93
12	5,650	£2,235.79
13	6,027	£2,360.12
14	6,211	£2,407.47
15	6,400	£2,429.06

### Table 11.3 Monthly-Paid Part-Time Adult Male Employee Jobs

Oct-84         60         £146.55           Apr-85         72         £184.78           Oct-85         63         £166.32           Apr-86         74         £186.31           Oct-86         67         £252.81           Apr-87         73         £217.46           Oct-87         84         £227.43           Apr-88         84         £252.62           Apr-89         53         £334.72           Oct-89         53         £334.72           Apr-90         207         £258.34           Oct-90         226         £288.79           Apr-91         242         £239.18           Oct-90         226         £288.79           Apr-91         242         £239.18           Oct-91         298         £265.20           Apr-92         352         £267.20           Apr-93         159         £07.29           Apr-93         159         £07.29           Apr-94         137         £431.31           Oct-94         117         £405.22           Apr-95         103         £417.22           Oct-96         130         £437.24	Date	Employee Jobs	Average Monthly Earnings
Oct-85       63       £166.32         Apr-86       74       £186.31         Oct-86       67       £252.81         Apr-87       73       £217.46         Oct-87       84       £217.43         Apr-88       84       £256.26         Oct-88       79       £236.21         Apr-89       53       £334.72         Oct-89       61       £335.73         Apr-90       207       £258.34         Oct-90       226       £288.79         Apr-91       242       £239.18         Oct-90       226       £288.79         Apr-91       242       £239.18         Oct-92       352       £267.98         Oct-93       159       £507.29         Apr-94       137       £431.31         Oct-93       149       £439.61         Apr-95       103       £417.92         Oct-96       130       £417.92         Oct-97       135       £55.34         Apr-99       135       £551.22         Apr-97       135       £551.24         Oct-96       130       £435.15         Oct-97       135	Oct-84	60	£146.55
Apr-86       74       £186.31         Oct-86       67       £252.81         Apr-87       73       £217.46         Oct-87       84       £227.43         Apr-88       84       £255.26         Oct-88       79       £236.21         Apr-89       53       £334.72         Oct-89       61       £335.73         Apr-90       207       £258.34         Oct-91       226       £288.79         Oct-90       226       £288.79         Oct-91       298       £265.20         Oct-91       298       £265.20         Oct-92       158       £499.46         Apr-93       159       £267.98         Oct-92       158       £499.46         Apr-93       159       £267.98         Oct-94       137       £431.31         Oct-95       121       £467.28         Apr-96       130       £417.92         Oct-95       121       £467.28         Apr-97       135       £505.41         Oct-97       135       £505.41         Oct-98       457       £427.00         Oct-99       484	Apr-85	72	£184.78
Oct-86         67         £252.81           Apr-87         73         £217.46           Oct-87         84         £227.43           Apr-88         84         £256.26           Oct-89         53         £334.72           Oct-89         61         £335.73           Apr-90         207         £258.34           Oct-90         226         £288.79           Apr-91         242         £239.18           Oct-92         352         £265.20           Apr-93         159         £507.29           Oct-92         158         £499.46           Apr-93         159         £507.29           Oct-93         149         £439.61           Apr-94         137         £431.31           Apr-95         103         £417.92           Oct-95         111         £467.28           Apr-96         130         £435.15           Oct-97         135         £510.41           Apr-97         135         £510.51           Oct-96         133         £553.12           Apr-97         135         £516.01           Oct-98         457         £427.20	Oct-85	63	£166.32
Apr-87       73       £217.46         Oct-87       84       £227.43         Apr-88       84       £255.26         Oct-88       79       £236.21         Apr-89       53       £334.72         Oct-89       61       £335.73         Apr-90       207       £258.34         Oct-90       £26       £288.79         Apr-91       £42       £239.18         Oct-91       £98       £265.20         Apr-92       352       £267.98         Oct-91       £98       £265.20         Apr-92       352       £267.98         Oct-93       £99       £65.20         Apr-99       £265.20       £267.98         Apr-93       £9       £507.29         Oct-93       £19       £439.61         Oct-94       £17       £435.51         Oct-95       £121       £467.28         Apr-95       £10       £417.92         Oct-96       £13       £553.12         Oct-97       £135       £553.12         Oct-97       £135       £553.12         Oct-98       £45       £553.45         Oct-01       £4	Apr-86	74	£186.31
Oct-87         84         £227.43           Apr-88         84         £256.26           Oct-88         79         £236.21           Apr-89         53         £334.72           Oct-90         207         £258.34           Oct-90         226         £288.79           Apr-91         242         £239.18           Oct-91         298         £265.20           Apr-92         352         £267.98           Oct-93         159         £507.29           Oct-93         19         £65.20           Apr-93         159         £507.29           Oct-93         149         £439.61           Apr-94         137         £431.31           Oct-95         121         £467.28           Apr-96         130         £437.51           Oct-97         135         £516.01           Apr-97         135         £516.01           Oct-96         130         £435.15           Oct-97         135         £516.01           Oct-98         457         £472.00           Oct-99         484         £553.12           Oct-01         479         £389.30	Oct-86	67	£252.81
Apr-88       84       £256.26         Oct-88       79       £236.21         Apr-89       53       £334.72         Oct-89       61       £335.73         Apr-90       207       £258.34         Oct-90       226       £2288.79         Apr-91       242       £239.18         Oct-91       298       £265.20         Apr-92       352       £267.98         Oct-92       158       £499.46         Apr-93       159       £507.29         Oct-92       158       £499.46         Apr-93       159       £507.29         Oct-91       £49       £439.61         Apr-93       159       £507.29         Apr-94       137       £431.31         Oct-95       103       £417.92         Oct-96       130       £435.12         Apr-96       130       £435.13         Oct-97       135       £515.31         Apr-98       135       £515.91         Oct-97       135       £515.91         Oct-98       457       £427.20         Oct-99       484       £356.24         Oct-01       479<	Apr-87	73	£217.46
Oct-88       79       £236.21         Apr-89       53       £334.72         Oct-89       61       £335.73         Apr-90       207       £258.34         Oct-90       226       £288.79         Apr-91       242       £239.18         Oct-91       298       £265.20         Apr-92       352       £267.98         Oct-93       159       £507.29         Oct-93       149       £439.46         Apr-94       137       £431.31         Oct-93       149       £439.61         Apr-94       117       £4605.32         Apr-95       103       £417.92         Oct-95       121       £467.28         Apr-96       130       £435.15         Oct-97       135       £551.12         Apr-97       135       £505.41         Oct-98       457       £427.20         Oct-99       484       £356.24         Oct-00       546       £359.46         Oct-01       479       £389.39         Oct-02       456       £451.99         Oct-03       438       £481.85         Oct-04       395	Oct-87	84	£227.43
Apr-89         53         £334.72           Oct-89         61         £335.73           Apr-90         207         £258.34           Oct-90         226         £288.79           Apr-91         242         £239.18           Oct-91         298         £265.20           Apr-92         352         £267.98           Oct-92         158         £499.46           Apr-93         159         £507.29           Oct-93         149         £433.61           Apr-94         137         £431.31           Oct-93         149         £435.61           Apr-94         137         £431.31           Oct-95         121         £667.28           Apr-96         130         £435.51           Oct-97         135         £513.97           Oct-97         135         £513.97           Apr-98         135         £515.01           Oct-99         484         £355.24           Oct-99         484         £355.24           Oct-00         546         £335.46           Oct-01         479         £389.39           Oct-02         456         £451.99	Apr-88	84	£256.26
Oct-89         61         £335.73           Apr-90         207         £258.34           Oct-90         226         £288.79           Apr-91         242         £239.18           Oct-91         298         £265.20           Apr-92         352         £267.98           Oct-92         158         £499.46           Apr-93         159         £507.29           Oct-93         149         £433.61           Apr-94         137         £431.31           Oct-93         117         £405.32           Apr-94         137         £431.31           Oct-95         103         £417.92           Oct-96         130         £437.15           Apr-97         135         £505.41           Oct-96         133         £553.12           Apr-97         135         £505.41           Oct-98         457         £427.20           Oct-99         484         £356.24           Oct-01         479         £389.39           Oct-02         456         £451.99           Oct-03         438         £481.85           Oct-04         395         £491.87 <td>Oct-88</td> <td>79</td> <td>£236.21</td>	Oct-88	79	£236.21
Apr-90       207       £258.34         Oct-90       226       £288.79         Apr-91       242       £239.18         Oct-91       298       £265.20         Apr-92       352       £267.98         Oct-92       158       £499.46         Apr-93       159       £507.29         Oct-93       149       £433.61         Apr-94       137       £431.31         Oct-94       117       £405.32         Apr-95       103       £417.92         Oct-96       130       £435.15         Oct-97       135       £505.41         Oct-96       133       £553.12         Apr-97       135       £513.97         Apr-98       135       £515.01         Oct-97       135       £515.01         Oct-98       457       £427.20         Oct-99       484       £355.24         Oct-00       546       £354.46         Oct-01       479       £389.39         Oct-02       456       £451.99         Oct-03       438       £481.85         Oct-04       395       £491.87         Oct-05       4	Apr-89		£334.72
Oct-90         226         £288.79           Apr-91         242         £239.18           Oct-91         298         £265.20           Apr-92         352         £267.98           Oct-92         158         £499.46           Apr-93         159         £507.29           Oct-93         149         £439.61           Apr-94         137         £431.31           Oct-94         117         £405.32           Apr-95         103         £417.92           Oct-96         130         £435.15           Oct-97         135         £553.12           Apr-97         135         £505.4           Oct-98         457         £427.20           Oct-99         484         £356.24           Oct-00         546         £354.46           Oct-01         479         £389.39           Oct-02         456         £451.99           Oct-03         438         £481.85           Oct-04         395         £491.87           Oct-05         427         £499.39           Oct-06         502         £544.52           Oct-07         588         £580.66 <td>Oct-89</td> <td>61</td> <td>£335.73</td>	Oct-89	61	£335.73
Apr-91       242       £239.18         Oct-91       298       £265.20         Apr-92       352       £267.98         Oct-92       158       £499.46         Apr-93       159       £507.29         Oct-93       149       £439.61         Apr-94       137       £431.31         Oct-94       117       £405.32         Apr-95       103       £417.92         Oct-95       121       £467.28         Apr-96       130       £435.15         Oct-97       135       £53.12         Apr-97       135       £513.97         Apr-98       135       £513.97         Apr-98       135       £516.01         Oct-99       484       £356.24         Oct-00       546       £354.46         Oct-01       479       £389.39         Oct-02       456       £451.99         Oct-03       438       £481.85         Oct-04       395       £491.89         Oct-05       427       £499.39         Oct-06       502       £544.52         Oct-07       588       £589.66         Oct-08       67	Apr-90	207	£258.34
Oct-91       298       £265.20         Apr-92       352       £267.98         Oct-92       158       £499.46         Apr-93       159       £507.29         Oct-93       149       £439.61         Apr-94       137       £431.31         Oct-94       117       £405.32         Apr-95       103       £417.92         Oct-96       130       £435.15         Oct-96       133       £553.12         Apr-97       135       £505.41         Oct-96       133       £553.12         Apr-97       135       £516.01         Oct-98       457       £427.20         Oct-99       484       £356.24         Oct-01       479       £389.39         Oct-02       456       £451.99         Oct-03       438       £481.85         Oct-04       395       £491.87         Oct-05       427       £499.39         Oct-06       502       £544.52         Oct-07       588       £589.66         Oct-08       679       £570.33         Oct-09       854       £511.49         Oct-10       8	Oct-90	226	£288.79
Apr-92       352       £267.98         Oct-92       158       £499.46         Apr-93       159       £507.29         Oct-93       149       £433.61         Apr-94       137       £431.31         Oct-94       117       £405.32         Apr-95       103       £417.92         Oct-96       130       £435.15         Oct-96       133       £553.12         Apr-97       135       £505.41         Oct-98       135       £516.01         Oct-98       457       £427.20         Oct-99       484       £336.24         Oct-00       546       £348.46         Oct-01       479       £389.39         Oct-02       456       £451.99         Oct-03       438       £481.85         Oct-04       395       £491.87         Oct-05       427       £499.39         Oct-06       502       £544.52         Oct-07       588       £589.66         Oct-08       679       £570.33         Oct-09       884       £514.49         Oct-10       870       £589.66         Oct-03       8	Apr-91	242	£239.18
Oct-92       158       £499.46         Apr-93       159       £507.29         Oct-93       149       £439.61         Apr-94       137       £431.31         Oct-94       117       £405.32         Apr-95       103       £417.92         Oct-95       121       £467.28         Apr-96       130       £435.15         Oct-96       133       £553.12         Apr-97       135       £505.41         Oct-98       135       £516.01         Oct-98       135       £516.01         Oct-99       484       £356.24         Oct-00       546       £354.46         Oct-01       479       £389.39         Oct-02       456       £451.99         Oct-03       438       £481.85         Oct-04       395       £491.87         Oct-05       427       £499.39         Oct-06       502       £544.52         Oct-07       588       £589.66         Oct-08       679       £570.33         Oct-09       854       £514.49         Oct-10       870       £609.88         Oct-11       3	Oct-91	298	£265.20
Oct-92       158       £499.46         Apr-93       159       £507.29         Oct-93       149       £439.61         Apr-94       137       £431.31         Oct-94       117       £405.32         Apr-95       103       £417.92         Oct-95       121       £467.28         Apr-96       130       £435.15         Oct-96       133       £553.12         Apr-97       135       £505.41         Oct-98       135       £516.01         Oct-98       135       £516.01         Oct-99       484       £356.24         Oct-00       546       £354.46         Oct-01       479       £389.39         Oct-02       456       £451.99         Oct-03       438       £481.85         Oct-04       395       £491.87         Oct-05       427       £499.39         Oct-06       502       £544.52         Oct-07       588       £589.66         Oct-08       679       £570.33         Oct-09       854       £514.49         Oct-10       870       £609.88         Oct-11       3	Apr-92	352	£267.98
Apr-93       159       £507.29         Oct-93       149       £439.61         Apr-94       137       £431.31         Oct-94       117       £405.32         Apr-95       103       £417.92         Oct-95       121       £467.28         Apr-96       130       £435.15         Oct-96       133       £553.12         Apr-97       135       £505.41         Oct-97       135       £513.97         Apr-98       135       £516.01         Oct-99       484       £356.24         Oct-00       546       £354.46         Oct-01       479       £389.39         Oct-02       456       £451.99         Oct-03       438       £481.85         Oct-04       395       £491.87         Oct-05       427       £499.39         Oct-06       502       £544.52         Oct-07       588       £589.66         Oct-08       679       £570.33         Oct-09       854       £514.49         Oct-10       870       £609.88         Oct-11       310       £1,153.26         Oct-12 <td< td=""><td></td><td>158</td><td>£499.46</td></td<>		158	£499.46
Oct-93       149       £439.61         Apr-94       137       £431.31         Oct-94       117       £405.32         Apr-95       103       £417.92         Oct-95       121       £4667.28         Apr-96       130       £435.15         Oct-96       133       £553.12         Apr-97       135       £505.41         Oct-97       135       £513.97         Apr-98       135       £516.01         Oct-98       457       £427.20         Oct-99       484       £356.24         Oct-01       479       £389.39         Oct-02       456       £451.99         Oct-03       438       £481.85         Oct-04       395       £491.87         Oct-05       427       £499.39         Oct-06       502       £544.52         Oct-07       588       £58.66         Oct-08       679       £570.33         Oct-09       854       £514.49         Oct-10       870       £609.88         Oct-11       310       £1,153.26         Oct-12       330       £1,153.26         Oct-13       <			
Apr-94       137       £431.31         Oct-94       117       £405.32         Apr-95       103       £417.92         Oct-95       121       £467.28         Apr-96       130       £455.15         Oct-96       133       £553.12         Apr-97       135       £505.41         Oct-97       135       £513.97         Apr-98       135       £516.01         Oct-99       484       £356.24         Oct-99       484       £356.24         Oct-01       479       £389.39         Oct-02       456       £451.99         Oct-03       438       £481.85         Oct-04       395       £491.87         Oct-05       427       £499.39         Oct-06       502       £544.52         Oct-07       588       £589.66         Oct-08       679       £570.33         Oct-09       854       £514.49         Oct-10       870       £609.88         Oct-11       310       £1,084.45         Oct-12       330       £1,153.26         Oct-13       358       £1,118.95			
Oct-94       117       £405.32         Apr-95       103       £417.92         Oct-95       121       £467.28         Apr-96       130       £435.12         Oct-96       133       £553.12         Apr-97       135       £505.41         Oct-97       135       £513.97         Apr-98       135       £516.01         Oct-98       457       £427.20         Oct-99       484       £356.24         Oct-00       546       £354.46         Oct-01       479       £389.39         Oct-02       456       £451.99         Oct-03       438       £481.85         Oct-04       395       £491.87         Oct-05       427       £499.39         Oct-06       502       £544.52         Oct-07       588       £589.66         Oct-08       679       £570.33         Oct-09       854       £514.49         Oct-10       870       £609.88         Oct-11       310       £1,084.85         Oct-12       330       £1,153.26         Oct-13       358       £1,118.95			
Apr-95       103       £417.92         Oct-95       121       £467.28         Apr-96       130       £435.15         Oct-96       133       £553.12         Apr-97       135       £505.41         Oct-97       135       £513.97         Apr-98       135       £516.01         Oct-98       457       £427.20         Oct-99       484       £356.24         Oct-00       546       £354.46         Oct-01       479       £389.39         Oct-02       456       £451.99         Oct-03       438       £481.85         Oct-04       395       £491.87         Oct-05       427       £499.39         Oct-06       502       £544.52         Oct-07       588       £589.66         Oct-08       679       £570.33         Oct-09       854       £514.49         Oct-10       870       £60.98         Oct-11       310       £1,084.45         Oct-12       330       £1,153.26         Oct-13       358       £1,192.18         Oct-14       385       £1,118.95			
Oct-95       121       £467.28         Apr-96       130       £435.15         Oct-96       133       £553.12         Apr-97       135       £505.41         Oct-97       135       £513.97         Apr-98       135       £516.01         Oct-98       457       £427.20         Oct-99       484       £356.24         Oct-00       546       £354.46         Oct-01       479       £389.39         Oct-02       456       £451.99         Oct-03       438       £481.85         Oct-04       395       £491.37         Oct-05       427       £499.39         Oct-06       502       £544.52         Oct-07       588       £589.66         Oct-08       679       £570.33         Oct-09       854       £511.49         Oct-10       870       £609.88         Oct-11       310       £1,084.45         Oct-12       330       £1,153.26         Oct-12       330       £1,153.26         Oct-13       358       £1,118.95			
Apr-96       130       £435.15         Oct-96       133       £553.12         Apr-97       135       £505.41         Oct-97       135       £513.97         Apr-98       135       £516.01         Oct-98       457       £427.20         Oct-99       484       £356.24         Oct-00       546       £354.46         Oct-01       479       £389.39         Oct-02       456       £451.99         Oct-03       438       £481.85         Oct-04       395       £491.87         Oct-05       427       £499.39         Oct-06       502       £544.52         Oct-07       588       £589.66         Oct-08       679       £570.33         Oct-09       854       £514.49         Oct-10       870       £609.88         Oct-11       310       £1,09.45         Oct-12       330       £1,153.26         Oct-13       358       £1,118.95			
Oct-96       133       £553.12         Apr-97       135       £505.41         Oct-97       135       £513.97         Apr-98       135       £516.01         Oct-99       487       £427.20         Oct-09       484       £356.24         Oct-01       546       £354.46         Oct-02       456       £451.99         Oct-03       438       £481.85         Oct-04       395       £491.87         Oct-05       427       £499.39         Oct-06       502       £544.52         Oct-07       588       £589.66         Oct-08       679       £570.33         Oct-09       854       £514.39         Oct-10       870       £609.88         Oct-11       310       £1,084.45         Oct-12       330       £1,153.26         Oct-13       358       £1,192.18         Oct-14       385       £1,118.95			
Apr-97       135       £505.41         Oct-97       135       £513.97         Apr-98       135       £516.01         Oct-98       457       £427.20         Oct-99       484       £356.24         Oct-00       546       £354.46         Oct-01       479       £389.39         Oct-02       456       £451.99         Oct-03       438       £481.85         Oct-04       395       £491.87         Oct-05       427       £499.39         Oct-06       502       £544.52         Oct-07       588       £589.66         Oct-08       679       £570.33         Oct-09       854       £514.49         Oct-10       870       £609.88         Oct-11       310       £1,084.45         Oct-12       330       £1,153.26         Oct-13       358       £1,118.95	· ·		
Oct-97       135       £513.97         Apr-98       135       £516.01         Oct-98       457       £427.20         Oct-99       484       £356.24         Oct-00       546       £354.46         Oct-01       479       £389.39         Oct-02       456       £451.99         Oct-03       438       £481.85         Oct-04       395       £491.87         Oct-05       427       £499.39         Oct-06       502       £544.52         Oct-07       588       £589.66         Oct-08       679       £570.33         Oct-09       854       £514.49         Oct-10       870       £609.88         Oct-11       310       £1,084.45         Oct-12       330       £1,153.26         Oct-13       358       £1,192.18         Oct-14       385       £1,118.95			
Apr-98       135       £516.01         Oct-98       457       £427.20         Oct-99       484       £356.24         Oct-00       546       £354.46         Oct-01       479       £389.39         Oct-02       456       £451.99         Oct-03       438       £481.85         Oct-04       395       £491.87         Oct-05       427       £499.39         Oct-06       502       £544.52         Oct-07       588       £589.66         Oct-08       679       £570.33         Oct-09       854       £514.49         Oct-10       870       £609.88         Oct-11       310       £1,084.45         Oct-12       330       £1,153.26         Oct-13       358       £1,118.95			
Oct-98       457       £427.20         Oct-99       484       £356.24         Oct-00       546       £354.46         Oct-01       479       £389.39         Oct-02       456       £451.99         Oct-03       438       £481.85         Oct-04       395       £491.87         Oct-05       427       £499.39         Oct-06       502       £544.52         Oct-07       588       £589.66         Oct-08       679       £570.33         Oct-09       854       £514.49         Oct-10       870       £609.88         Oct-11       310       £1,084.45         Oct-12       330       £1,153.26         Oct-13       358       £1,192.18         Oct-14       385       £1,118.95			
Oct-99       484       £356.24         Oct-00       546       £354.46         Oct-01       479       £389.39         Oct-02       456       £451.99         Oct-03       438       £481.85         Oct-04       395       £491.87         Oct-05       427       £499.39         Oct-06       502       £544.52         Oct-07       588       £589.66         Oct-08       679       £570.33         Oct-09       854       £514.49         Oct-10       870       £609.88         Oct-11       310       £1,084.45         Oct-12       330       £1,153.26         Oct-13       358       £1,118.95			
Oct-00       546       £354.46         Oct-01       479       £389.39         Oct-02       456       £451.99         Oct-03       438       £481.85         Oct-04       395       £491.87         Oct-05       427       £499.39         Oct-06       502       £544.52         Oct-07       588       £589.66         Oct-08       679       £570.33         Oct-09       854       £514.49         Oct-10       870       £609.88         Oct-11       310       £1,084.45         Oct-12       330       £1,153.26         Oct-13       358       £1,192.18         Oct-14       385       £1,118.95			
Oct-01       479       £389.39         Oct-02       456       £451.99         Oct-03       438       £481.85         Oct-04       395       £491.87         Oct-05       427       £499.39         Oct-06       502       £544.52         Oct-07       588       £589.66         Oct-08       679       £570.33         Oct-09       854       £514.49         Oct-10       870       £609.88         Oct-11       310       £1,084.45         Oct-12       330       £1,153.26         Oct-13       358       £1,192.18         Oct-14       385       £1,118.95			
Oct-02       456       £451.99         Oct-03       438       £481.85         Oct-04       395       £491.87         Oct-05       427       £499.39         Oct-06       502       £544.52         Oct-07       588       £589.66         Oct-08       679       £570.33         Oct-09       854       £514.49         Oct-10       870       £609.88         Oct-11       310       £1,084.45         Oct-12       330       £1,153.26         Oct-13       358       £1,192.18         Oct-14       385       £1,118.95			
Oct-03       438       £481.85         Oct-04       395       £491.87         Oct-05       427       £499.39         Oct-06       502       £544.52         Oct-07       588       £589.66         Oct-08       679       £570.33         Oct-09       854       £514.49         Oct-10       870       £609.88         Oct-11       310       £1,084.45         Oct-12       330       £1,153.26         Oct-13       358       £1,192.18         Oct-14       385       £1,118.95			
Oct-04       395       £491.87         Oct-05       427       £499.39         Oct-06       502       £544.52         Oct-07       588       £589.66         Oct-08       679       £570.33         Oct-09       854       £514.49         Oct-10       870       £609.88         Oct-11       310       £1,084.45         Oct-12       330       £1,153.26         Oct-13       358       £1,192.18         Oct-14       385       £1,118.95			
Oct-05       427       £499.39         Oct-06       502       £544.52         Oct-07       588       £589.66         Oct-08       679       £570.33         Oct-09       854       £514.49         Oct-10       870       £609.88         Oct-11       310       £1,084.45         Oct-12       330       £1,153.26         Oct-13       358       £1,192.18         Oct-14       385       £1,118.95			
Oct-06       502       £544.52         Oct-07       588       £589.66         Oct-08       679       £570.33         Oct-09       854       £514.49         Oct-10       870       £609.88         Oct-11       310       £1,084.45         Oct-12       330       £1,153.26         Oct-13       358       £1,192.18         Oct-14       385       £1,118.95			
Oct-07       588       £589.66         Oct-08       679       £570.33         Oct-09       854       £514.49         Oct-10       870       £609.88         Oct-11       310       £1,084.45         Oct-12       330       £1,153.26         Oct-13       358       £1,192.18         Oct-14       385       £1,118.95			
Oct-08       679       £570.33         Oct-09       854       £514.49         Oct-10       870       £609.88         Oct-11       310       £1,084.45         Oct-12       330       £1,153.26         Oct-13       358       £1,192.18         Oct-14       385       £1,118.95			
Oct-09       854       £514.49         Oct-10       870       £609.88         Oct-11       310       £1,084.45         Oct-12       330       £1,153.26         Oct-13       358       £1,192.18         Oct-14       385       £1,118.95			
Oct-10       870       £609.88         Oct-11       310       £1,084.45         Oct-12       330       £1,153.26         Oct-13       358       £1,192.18         Oct-14       385       £1,118.95			
Oct-11       310       £1,084.45         Oct-12       330       £1,153.26         Oct-13       358       £1,192.18         Oct-14       385       £1,118.95			
Oct-12       330       £1,153.26         Oct-13       358       £1,192.18         Oct-14       385       £1,118.95			
Oct-13       358       £1,192.18         Oct-14       385       £1,118.95			£1,084.45
Oct-14 385 £1,118.95	Oct-12	330	£1,153.26
·	Oct-13	358	£1,192.18
Oct-15 544 £1,190.73	Oct-14	385	£1,118.95
	Oct-15	544	£1,190.73

.

### Table 11.4 Monthly-Paid Part-Time Adult Female Employee Jobs

Date	Employee Jobs	Average Monthly Earnings
Oct-84	77	£217.43
Apr-85	151	£243.36
Oct-85	142	£304.88
Apr-86	164	£305.27
Oct-86	173	£331.39
Apr-87	167	£337.40
Oct-87	189	£362.20
Apr-88	199	£352.73
Oct-88	205	£339.54
Apr-89	249	£384.30
Oct-89	242	£389.21
Apr-90	281	£434.73
Oct-90	313	£451.53
Apr-91	285	£411.47
Oct-91	343	£450.28
Apr-92	362	£457.54
Oct-92	518	£510.43
Apr-93	534	£513.16
Oct-93	491	£487.30
Apr-94	493	£510.23
Oct-94	484	£534.09
Apr-95	477	£526.16
Oct-95	477	£538.85
	512	
Apr-96		£542.81
Oct-96	542	£587.09
Apr-97	546	£591.93
Oct-97	550	£608.38
Apr-98	559	£619.59
Oct-98	591	£613.12
Oct-99	594	£562.96
Oct-00	514	£478.91
Oct-01	576	£632.17
Oct-02	707	£698.72
Oct-03	927	£632.75
Oct-04	1,009	£649.22
Oct-05	1,090	£692.77
Oct-06	1,220	£763.42
Oct-07	1,298	£840.08
Oct-08	1,361	£856.50
Oct-09	1,271	£818.82
Oct-10	1,340	£941.85
Oct-11	1,416	£1,045.29
Oct-12	1,392	£1,019.57
Oct-12 Oct-13	1,378	£1,013.37 £1,084.84
Oct-13 Oct-14	1,482	£1,1054.82 £1,105.38
Oct-14 Oct-15	1,462	£1,103.36 £1,137.42

## Table 12.1 Monthly-Paid Full-Time Juvenile Male Employee Jobs

Pate	Employee Jobs	Average Monthly Earnings
Oct-84	4	£241.57
pr-85	9	£292.80
Oct-85	10	£295.22
pr-86	18	£309.57
Oct-86	21	£312.75
pr-87	21	£366.09
Oct-87	17	£335.63
pr-88	16	£356.33
Oct-88	14	£406.26
.pr-89	14	£322.65
Oct-89	88	£239.94
pr-90	78	£262.67
Oct-90	120	£228.31
pr-91	107	£256.46
Oct-91	68	£276.29
pr-92	55	£251.24
Oct-92	48	£233.03
pr-93	66	£233.01
Oct-93	45	£266.34
Apr-94	31	£298.01
Oct-94	52	£253.70
Apr-95	42	£277.56
Oct-95	40	£277.36
Apr-96	112	£247.11
Oct-96	107	£247.11 £246.21
	84	£247.68
xpr-97 Oct-97	75	£224.91
	52	
Apr-98		£299.29
Oct-98	15	£316.48
Oct-99	50	£290.42
Oct-00	21	£472.03
Oct-01	49	£506.04
Oct-02	48	£377.63
Oct-03	57	£593.54
Oct-04	33	£457.90
Oct-05	50	£402.94
Oct-06	51	£359.49
Oct-07	54	£387.97
Oct-08	62	£556.22
Oct-09	39	£274.79
Oct-10	49	£436.07
Oct-11	32	£428.77
Oct-12	41	£838.61
Oct-13	36	£981.67
Oct-14	20	£1,008.94
Oct-15	14	£708.94

## Table 12.2 Monthly-Paid Full-Time Juvenile Female Employee Jobs

Date	Employee Jobs	Average Monthly Earnings
Oct-84	6	£234.24
Apr-85	18	£328.98
Oct-85	27	£320.81
Apr-86	23	£315.47
Oct-86	31	£297.21
Apr-87	27	£308.54
Oct-87	54	£330.92
Apr-88	57	£376.14
Oct-88	57	£372.58
Apr-89	32	£425.91
Oct-89	90	£281.78
Apr-90	79	£302.78
Oct-90	30	£457.05
Apr-91	47	£348.51
Oct-91	91	£297.44
Apr-92	69	£268.20
Oct-92	60	£281.89
Apr-93	45	£305.56
Oct-93	50	£318.45
Apr-94	40	£376.41
Oct-94	56	£297.33
Apr-95	42	£339.80
Oct-95	47	£364.00
Apr-96	65	£308.53
Oct-96	43	£283.25
Apr-97	35	£306.99
Oct-97	27	£354.90
Apr-98	22	£384.25
Oct-98	21	£425.32
Oct-99	27	£462.59
Oct-00	27	£515.59
Oct-01	28	£445.40
Oct-02	37	£437.05
Oct-03	39	£494.70
Oct-04	36	£393.08
Oct-05	42	£563.28
Oct-06	47	£453.58
Oct-07	42	£457.36
Oct-08	32	£370.79
Oct-09	35	£424.64
Oct-10	28	£470.79
Oct-11	18	£435.83
Oct-12	17	£821.78
Oct-12	8	£921.09
Oct-14	12	£769.58
Oct-15	13	£1,047.13
200 13	13	11,047.13

 Table 13.1
 Distribution of Average Annual Male Earnings, October 2015

		All Male Jobs	
£ Per Annum	Full-Time	Part-Time	Total
0 1 000	32	57	89
0 - 1,999 2,000 - 4,999	86	193	279
5,000 - 9,999		411	725
	314		
10,000 - 11,999	350 1 503	91	441
12,000 - 13,999	1,502	62	1,564
14,000 - 15,999	1,506	45	1,551
16,000 - 17,999	950	25	975
18,000 - 19,999	1,003	22	1,025
20,000 - 21,999	783	16	799
22,000 - 23,999	595	18	613
24,000 - 25,999	650	13	663
26,000 - 27,999	634	14	648
28,000 - 29,999	384	8	392
30,000 - 31,999	462	18	480
32,000 - 33,999	438	3	441
34,000 - 39,999	1,151	15	1,166
40,000 - 49,999	1,343	8	1,351
50,000 - 59,999	890	9	899
60,000 and over	1,474	9	1,483
Total	14,547	1,037	15,584

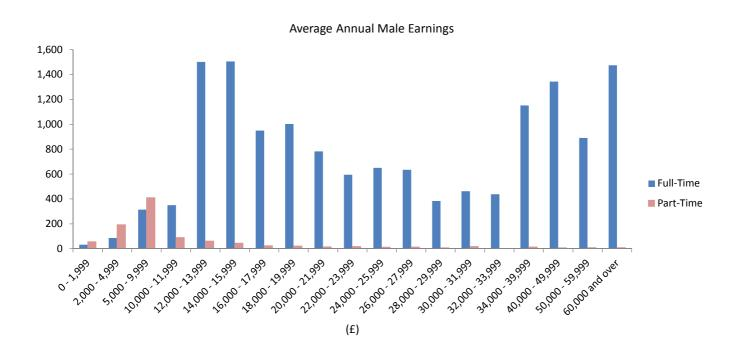


 Table 13.2
 Distribution of Average Annual Female Earnings, October 2015

		All Female Jobs	
£ Per Annum	Full-Time	Part-Time	Total
0 - 1,999	18	42	60
2,000 - 4,999	44	557	601
5,000 - 9,999	379	880	1,259
10,000 - 11,999	368	294	662
12,000 - 13,999	1,071	163	1,234
14,000 - 15,999	562	152	714
16,000 - 17,999	394	100	494
18,000 - 19,999	536	90	626
20,000 - 21,999	516	63	579
22,000 - 23,999	458	53	511
24,000 - 25,999	476	57	533
26,000 - 27,999	425	22	447
28,000 - 29,999	335	19	354
30,000 - 31,999	313	18	331
32,000 - 33,999	252	23	275
34,000 - 39,999	566	25	591
40,000 - 49,999	656	23	679
50,000 - 59,999	302	12	314
60,000 and over	290	6	296
Total	7,961	2,599	10,560

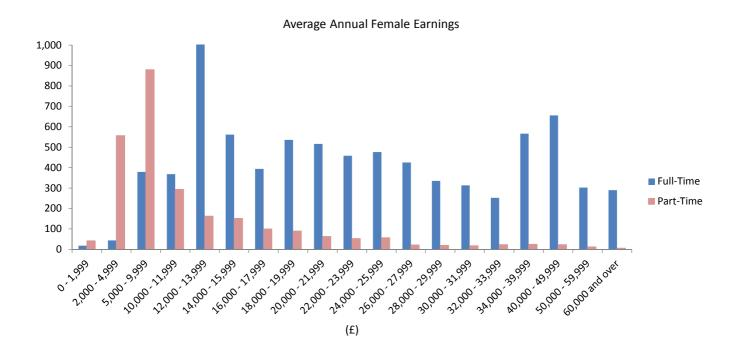


 Table 13.3
 Distribution of Average Annual Earnings, October 2015

		All Employee Jobs	
£	Full-Time	Part-Time	Total
Per Annum			
0 - 1,999	50	99	149
2,000 - 4,999	130	750	880
5,000 - 9,999	693	1,291	1,984
10,000 - 11,999	718	385	1,103
12,000 - 13,999	2,573	225	2,798
14,000 - 15,999	2,068	197	2,265
16,000 - 17,999	1,344	125	1,469
18,000 - 19,999	1,539	112	1,651
20,000 - 21,999	1,299	79	1,378
22,000 - 23,999	1,053	71	1,124
24,000 - 25,999	1,126	70	1,196
26,000 - 27,999	1,059	36	1,095
28,000 - 29,999	719	27	746
30,000 - 31,999	775	36	811
32,000 - 33,999	690	26	716
34,000 - 39,999	1,717	40	1,757
40,000 - 49,999	1,999	31	2,030
50,000 - 59,999	1,192	21	1,213
60,000 and over	1,764	15	1,779
Total	22,508	3,636	26,144

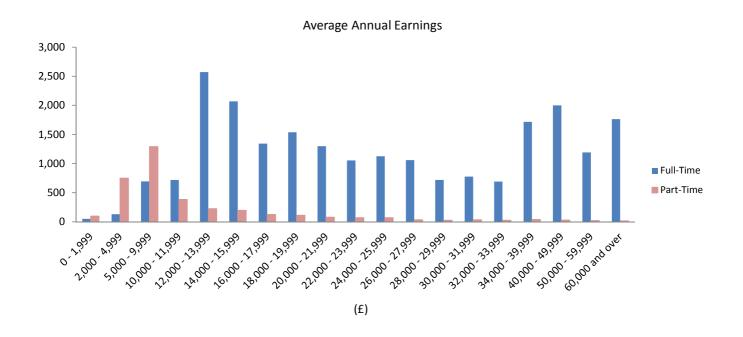


Table 13.4 Average Annual Earnings and Index,
October 1984 - October 2015

Date	Average Earnings	Index
Oct-84	£6,555.39	100.0
Apr-85	£6,526.62	99.6
Oct-85	£6,912.33	105.4
Apr-86	£7,035.17	107.3
Oct-86	£7,358.02	112.2
Apr-87	£7,802.00	119.0
Oct-87	£8,009.93	122.2
Apr-88	£8,363.85	127.6
Oct-88	£9,096.31	138.8
Apr-89	£9,593.92	146.4
Oct-89	£9,797.68	149.5
Apr-90	£10,073.99	153.7
Oct-90	£10,505.23	160.3
Apr-91	£10,936.11	166.8
Oct-91	£11,695.37	178.4
Apr-92	£11,966.09	182.5
Oct-92	£12,420.62	189.5
Apr-93	£12,267.22	187.1
Oct-93	£12,138.22	185.2
Apr-94	£12,228.87	186.5
Oct-94	£12,690.69	193.6
Apr-95	£12,787.56	195.1
Oct-95	£13,302.94	202.9
Apr-96	£13,037.86	198.9
Oct-96	£13,516.60	206.2
Apr-97	£13,532.35	206.4
Oct-97	£13,524.87	206.3
Apr-98	£13,993.45	213.5
Oct-98	£14,394.72	219.6
Oct-99	£14,874.91	226.9
Oct-00	£15,164.52	231.3
Oct-01	£16,199.42	247.1
Oct-02	£16,802.96	256.3
Oct-03	£17,460.44	266.4
Oct-04	£17,834.25	272.1
Oct-05	£19,383.80	295.7
Oct-06	£20,470.57	312.3
Oct-07	£21,585.91	329.3
Oct-08	£22,266.30	339.7
Oct-09	£22,928.25	349.8
Oct-10	£23,575.59	359.6
Oct-11	£25,831.19	394.0
Oct-12	£26,747.34	408.0
Oct-13	£27,986.64	426.9
Oct-14	£28,244.13	430.9
Oct-15	£28,090.78	428.5

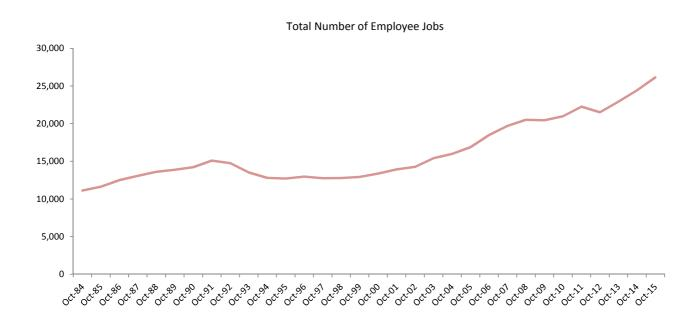
### 14: Total Number of Employee Jobs, October 1984 - October 2015

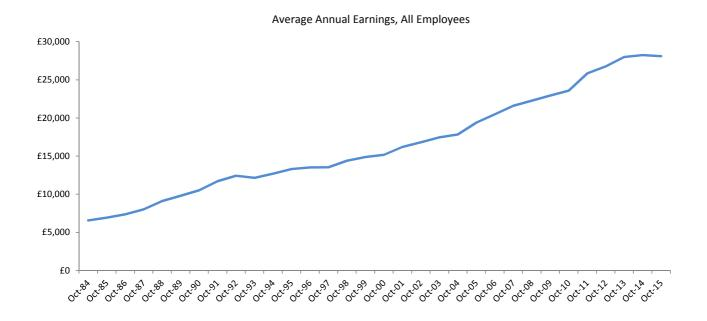
### **Table 14.1** Number of Employee Jobs

Date	Employee Jobs	Index
Oct-84	11,115	100.0
Apr-85	11,291	101.6
Oct-85	11,626	104.6
Apr-86	11,869	106.8
Oct-86	12,507	112.5
Apr-87	12,819	115.3
Oct-87	13,078	117.7
Apr-88	12,995	116.9
Oct-88	13,610	122.4
Apr-89	13,974	125.7
Oct-89	13,880	124.9
Apr-90	13,843	124.5
Oct-90	14,219	127.9
Apr-91	14,782	133.0
Oct-91	15,098	135.8
Apr-92	14,710	132.3
Oct-92	14,754	132.7
Apr-93	14,284	128.5
Oct-93	13,521	121.6
Apr-94	12,868	115.8
Oct-94	12,795	115.1
Apr-95	12,702	114.3
Oct-95	12,713	114.4
Apr-96	12,980	116.8
Oct-96	12,975	116.7
Apr-97	13,000	117.0
Oct-97	12,762	114.8
Apr-98	12,840	115.5
Oct-98	12,774	114.9
Oct-99	12,936	116.4
Oct-00	13,381	120.4
Oct-01	13,931	125.3
Oct-02	14,266	128.3
Oct-03	15,419	138.7
Oct-04	15,994	143.9
Oct-05	16,874	151.8
Oct-06	18,485	166.3
Oct-07	19,696	177.2
Oct-08	20,509	184.5
Oct-09	20,450	184.0
Oct-10	20,975	188.7
Oct-11	22,247	200.2
Oct-12	21,519	193.6
Oct-13	22,907	206.1
Oct-14	24,422	219.7
Oct-15	26,144	235.2

14: Total Number of Employee Jobs, October 1984 - October 2015

### Table 14.2 Number of Employee Jobs

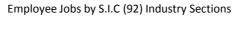


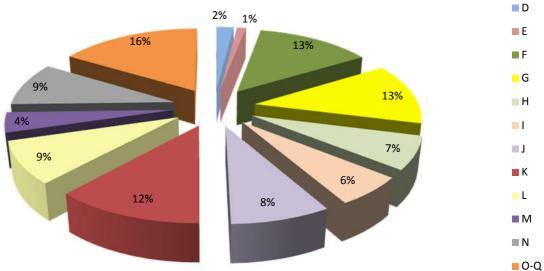


### 15: Number of Employee Jobs, October 2015

### **Table 15.1** Employee Jobs by S.I.C\* (92) Industry Sections

Section	S. I. C. (92) INDUSTRY SECTION	
Α	Agriculture, Hunting and Forestry	
В	Fishing	-
С	Mining and Quarrying	-
D	Manufacturing	523
E	Electricity, Gas and Water Supply	277
F	Construction	3,472
G	Wholesale and Retail Trade; Repair of Consumer Goods	3,298
Н	Hotels and Restaurants	1,763
1	Transport, Storage and Communication	1,549
J	Financial Intermediation	2,128
K	Real Estate, Renting and Business Activities	3,156
L	Public Administration and Defence	2,246
M	Education	1,080
N	Health and Social Work	2,375
0-Q	Other Community, Social and Personal Service Activities	4,277
Total		26,144





#### Note:

<sup>\*</sup> UK Standard Industrial Classification of Economic Activities 1992